

 Copyright of this drawing is reserved by the Architect. The drawing, and all associated documents are instruments of service by the Architect. The drawing, and the information contained therein, may not be reproduced in whole or in part without prior written permission of the Architect.

These Contract Documents are the property of the Architect. The Architect bears no responsibility for the interpretation of these documents by the Contractor. Upon written application the Architect will provide written/graphic clarification or supplementary information regarding the intent of the Contract Documents. The Architect will review Shop Drawings submitted by the Contractor for design conformance only.

Drawings are not to be scaled for construction. The Contractor is to verify all existing conditions and dimensions required to perform the work and report and discrepancies with the Contract Documents to the Architect before commencing

sitions of exposed finishes for mechanical or electrical devised, fitting and s are indicated on architectural drawings. The location shown on the ctural drawing govern over the mechanical and electrical drawings. Thos

 These drawings are not to be used for construction unless noted below "Issued for Construction"

All work is to be carried out in conformance with the Code and By athorities having jurisdiction.

7. The Architect of these plans and specifications gives no warranty or representation to any parry about the constructability of the building(s) represented by them. All contractors or subcontractors must satisfy themselves when building and at all times ensure that they can properly construct the work represented by these plans.

No.	Issuance	Date
1	Client Review	

### WALLMANARCHITECTS

117 Peter Street, Suite 208 Toronto, Ontario M5V 2G9 t 416 340 1870 f 416 340 1871 info@wallmanarchitects.com

project north



proje

title

sheet

9825 YONGE STREET

RICHMOND HILL, ONTARIO

METROVIEW DEVELOPMENTS

1BR

August 27, 2021

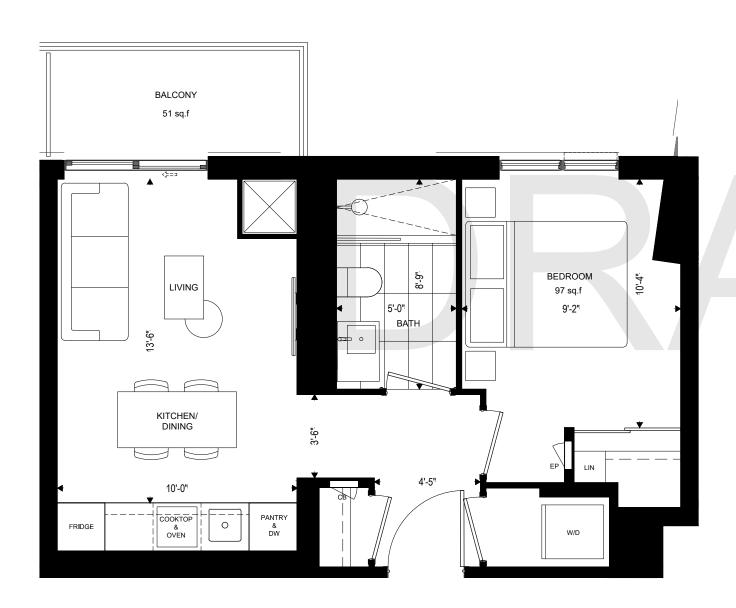
1:48

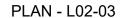
project number

date

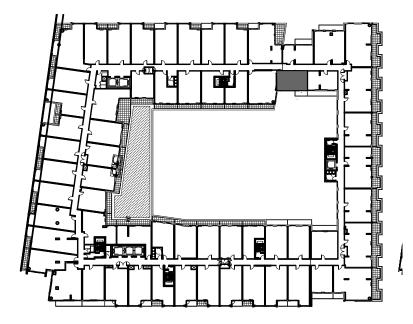
scale

.





1BR 461 sq.f



KEY PLAN - L02-L03

- Copyright of this drawing is reserved by the Architect. The drawing, and all
  associated documents are instruments of service by the Architect. The drawing,
  and the information contained therein, may not be reproduced in whole or in part
  without prior written permission of the Architect.
- These Contract Documents are the property of the Architect. The Architect bears no responsibility for the interpretation of these documents by the Contractor. Upon written application the Architect will provide written/graphic clarification or supplementary information regarding the intent of the Contract Documents. The Architect will review Shop Drawings submitted by the Contractor for design conformance only.
- Drawings are not to be scaled for construction. The Contractor is to verify all existing conditions and dimensions required to perform the work and report and discrepancies with the Contract Documents to the Architect before commencing any work.
- ny work.

  Positions of exposed finishes for mechanical or electrical devised, fitting an tures are indicated on architectural drawings. The location shown on the
- These drawings are not to be used for construction unless noted below as "Issued for Construction".
- 6. All work is to be carried out in conformance with the Code and Bylaws of the Authorities having jurisdiction.
- 7. The Architect of these plans and specifications gives no warranty or representation to any party about the constructability of the building(s) represented by them. All contractors or subcontractors must satisfy themselves when bidding and at all times ensure that they can properly construct the work represented by these plans.

No.	Issuance	Date
1	Client Review	

### WALLMANARCHITECTS

117 Peter Street, Suite 208 Toronto, Ontario M5V 2G9 t 416 340 1870 f 416 340 1871 info@wallmanarchitects.com

project north



projec

# 9825 YONGE STREET

RICHMOND HILL, ONTARIO

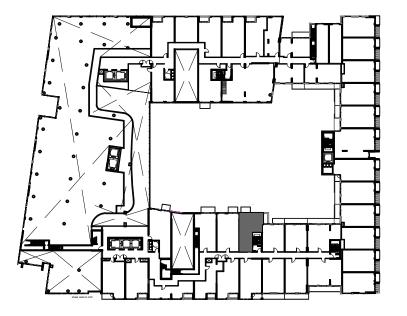
METROVIEW DEVELOPMENTS

title

1BR

	project number
18-13	
September 02, 2021	date
1:48	scale
	drawn by
	sheet





1BR+M

549 sq.f

KEY PLAN - L02

- Copyright of this drawing is reserved by the Architect. The drawing, and all associated documents are instruments of service by the Architect. The drawing, and the information contained therein, may not be reproduced in whole or in part without prior written permission of the Architect.
- These Contract Documents are the property of the Architect. The Architect bears no responsibility for the interpretation of these documents by the Contractor. Upon written application the Architect will provide written/graphic clarification or supplementary information regarding the intent of the Contract Documents. The Architect will review Shop Drawings submitted by the Contractor for design conformance only.
- Drawings are not to be scaled for construction. The Contractor is to verify existing conditions and dimensions required to perform the work and report an discrepancies with the Contract Documents to the Architect before commencially work.
- Positions of exposed finishes for mechanical or electrical devised, fitting a fixtures are indicated on architectural drawings. The location shown on the exposure of the control of
- These drawings are not to be used for construction unless noted below as "Issued for Construction".
- 6. All work is to be carried out in conformance with the Code and Bylaws of the Authorities having jurisdiction.
- 7. The Architect of these plans and specifications gives no warranty or representation to any party about the constructability of the building(s) represented by them. All contractors or subcontractors must satisfy themselves when bidding and at all times ensure that they can properly construct the work represented by these plans.

No.	Issuance	Date
1	Client Review	

### WALLMANARCHITECTS

117 Peter Street, Suite 208 Toronto, Ontario M5V 2G9 t 416 340 1870 f 416 340 1871 info@wallmanarchitects.com

project north



proied

### 9825 YONGE STREET

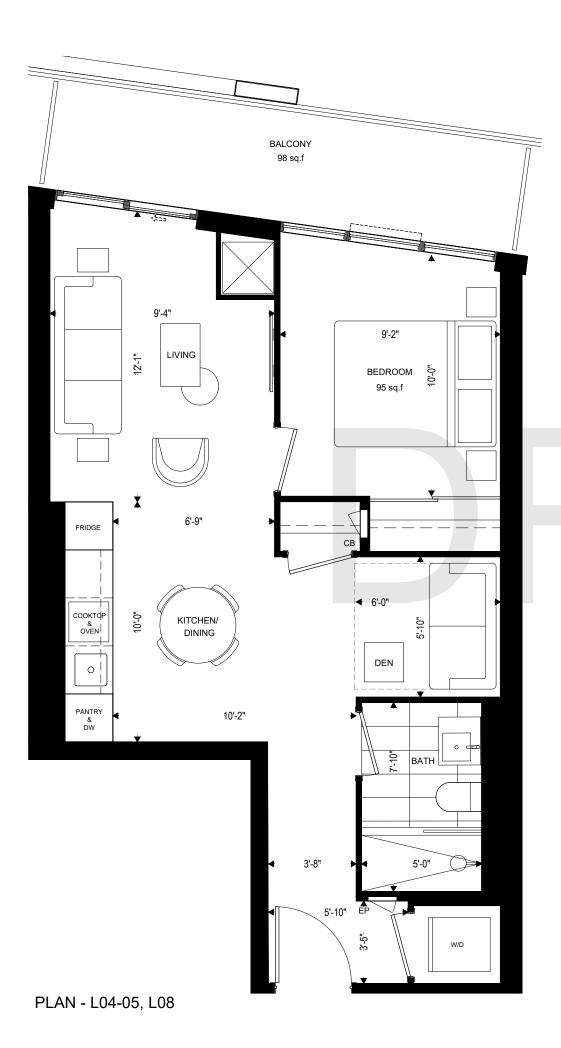
RICHMOND HILL, ONTARIO

METROVIEW DEVELOPMENTS

title

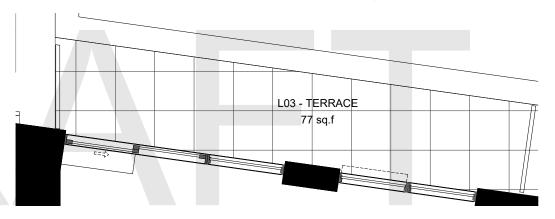
## 1BR+M

	project number
18-13	1.4.
August 27, 2021	date
1:48	scale
	drawn by
	sheet

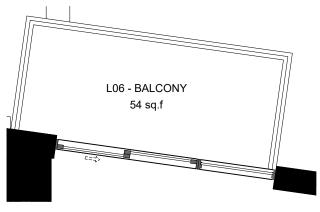




KEY PLAN - L03-06, L08



PLAN - L03



PLAN - L06

1BR+D 548 sq.f

- Copyright of this drawing is reserved by the Architect. The drawing, and all associated documents are instruments of service by the Architect. The drawing,
- These Contract Documents are the property of the Architect. The Architect bears no responsibility for the interpretation of these documents by the Contractor. Upon written application the Architect will provide written/graphic clarification or supplementary information regarding the intent of the Contract Documents. The Architect will review Shop Drawings submitted by the Contractor for design conformance only.

- 7. The Architect of these plans and specifications gives no warranty or representation to any party about the constructability of the building(s) represented by them. All contractors or subcontractors must satisfy themselves when bidding and at all times ensure that they can properly construct the work represented by these plans.

No.	Issuance	Date
1	Client Review	

### WALLMANARCHITECTS

117 Peter Street, Suite 208 Toronto, Ontario M5V 2G9 t 416 340 1870 f 416 340 1871 info@wallmanarchitects.com

project north



title

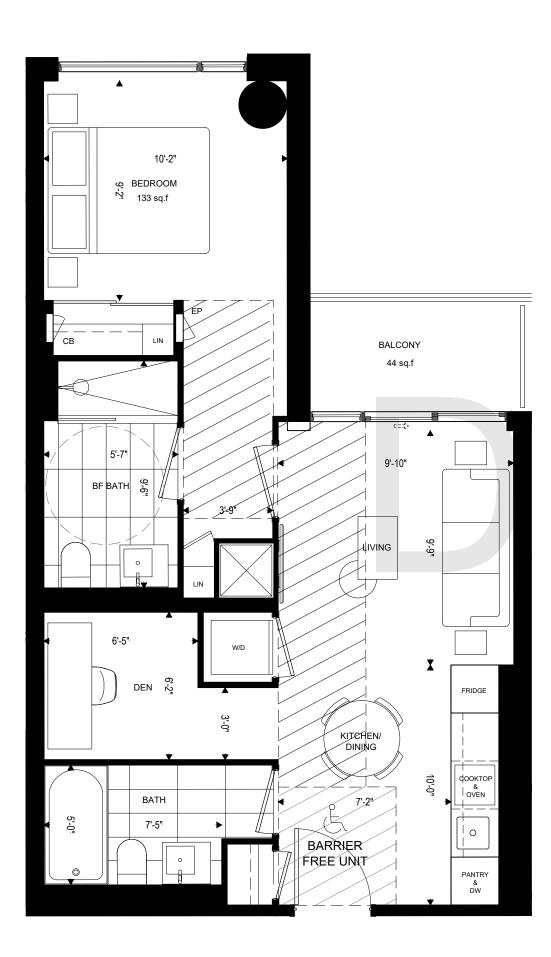
### 9825 YONGE STREET

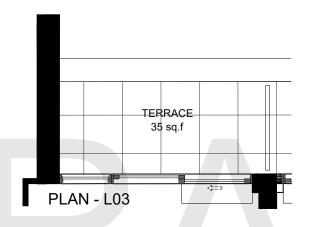
RICHMOND HILL, ONTARIO

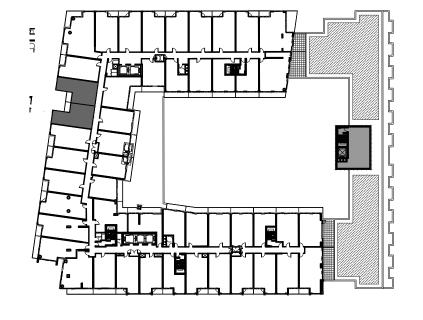
METROVIEW DEVELOPMENTS

## 1BR+D

	project number
18-13	' '
August 27, 2021	date
1:48	scale
	drawn by
	sheet







KEY PLAN - L03-04



KEY PLAN - L05-06

1BR+D 597 sq.f

- Copyright of this drawing is reserved by the Architect. The drawing, and all associated documents are instruments of service by the Architect. The drawing, and the information contained therein, may not be reproduced in whole or in part without prior written permission of the Architect.
- These Contract Documents are the property of the Architect. The Architect bears no responsibility for the interpretation of these documents by the Contractor. Upon written application the Architect will provide written/graphic clarification or supplementary information regarding the intent of the Contract Documents. The Architect will review Shop Drawings submitted by the Contractor for design conformance only.
- i. Drawings are not to be scaled for construction. The Contractor is to verify all existing conditions and dimensions required to perform the work and report and iscrepancies with the Contract Documents to the Architect before commencing in work.
- ny work.

  Positions of exposed finishes for mechanical or electrical devised, fitting an tures are indicated on architectural drawings. The location shown on the
- These drawings are not to be used for construction unless noted below as "Issued for Construction".
- 6. All work is to be carried out in conformance with the Code and Bylaws of the Authorities having jurisdiction.
- 7. The Architect of these plans and specifications gives no warranty or representation to any party about the constructability of the building(s) represented by them. All contractors or subcontractors must satisfy themselves when bidding and at all times ensure that they can properly construct the work represented by these plans.

No.	Issuance	Date
1	Client Review	

#### WALLMANARCHITECTS

117 Peter Street, Suite 208 Toronto, Ontario M5V 2G9 t 416 340 1870 f 416 340 1871

info@wallmanarchitects.com

project north



9825 YONGE STREET

RICHMOND HILL, ONTARIO

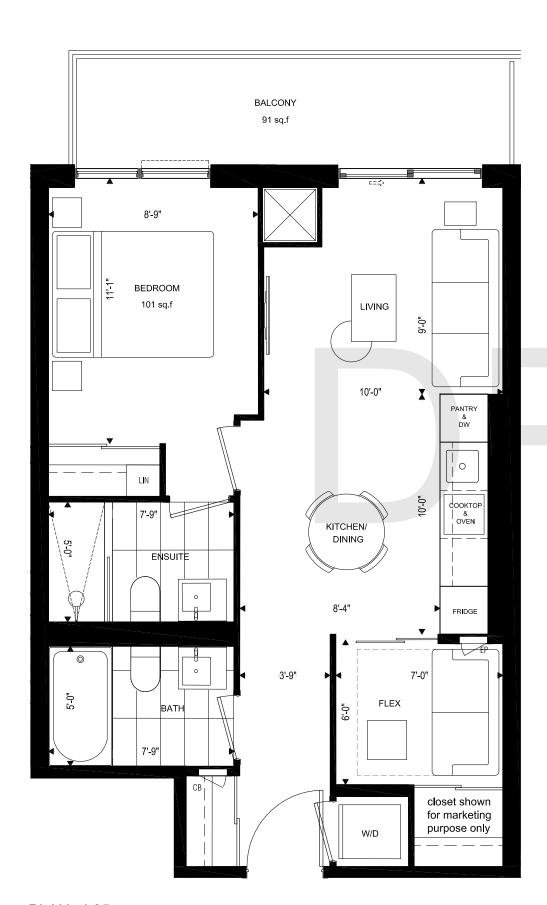
METROVIEW DEVELOPMENTS

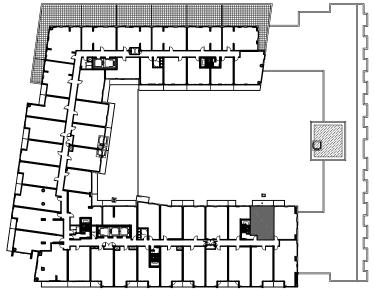
title

1BR+D

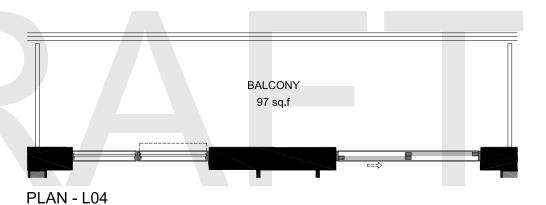
18-13	project number
August 27, 2021	date
1:48	scale
	drawn by

**UNIT 36 - BF** 





**KEY PLAN - L04-05** 



Copyright of this drawing is reserved by the Architect. The drawing, and all associated documents are instruments of service by the Architect. The drawing, and the information contained therein, may not be reproduced in whole or in part without prior written permission of the Architect.

These Contract Documents are the property of the Architect. The Architect bears no responsibility for the Interpretation of these documents by the Contractor. Upon written application the Architect will provide written/graphic clarification or supplementary information regarding the intent of the Contract Documents. The Architect will review Shop Drawings submitted by the Contractor for design conformance only.

Drawings are not to be scaled for construction. The Contractor is to verify all existing conditions and dimensions required to perform the work and report and discrepancies with the Contract Documents to the Architect before commencing

7. The Architect of these plans and specifications gives no warranty or representation to any party about the constructability of the building(s) represented by them. All contractors or subcontractors must satisfy themselves when building and at all times ensure that they can properly construct the work represented by these plans.

No.	Issuance	Date
1	Client Review	

### WALLMANARCHITECTS

117 Peter Street, Suite 208 Toronto, Ontario M5V 2G9 t 416 340 1870 f 416 340 1871 info@wallmanarchitects.com

project north



### 9825 YONGE STREET

RICHMOND HILL, ONTARIO

METROVIEW DEVELOPMENTS

title

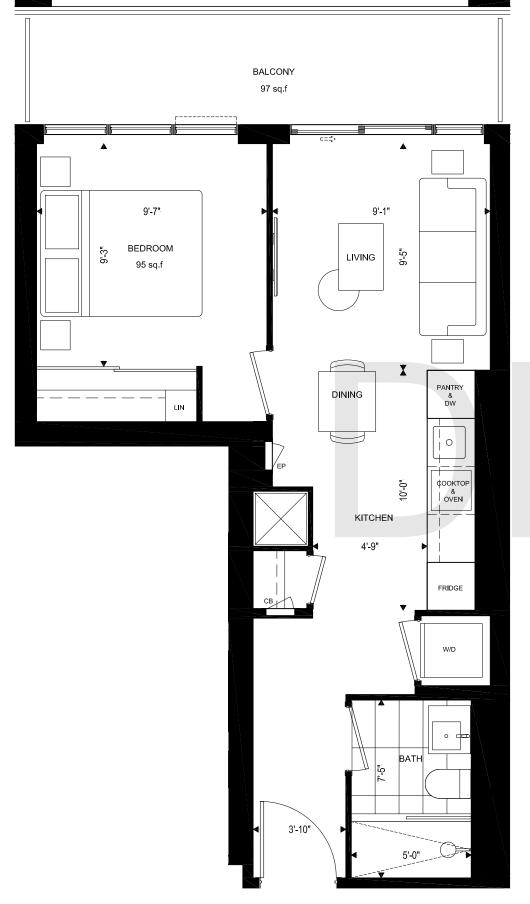
sheet

1BR+F

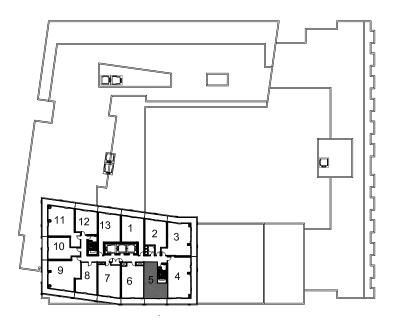
project number 18-13 date August 27, 2021 scale 1:48

**UNIT 28** 

1BR+F 563 sq.f



PLAN - L10-22



KEY PLAN - L9-L22

Copyright of this drawing is reserved by the Architect. The drawing, and all
associated documents are instruments of service by the Architect. The drawing,
and the information contained therein, may not be reproduced in whole or in part
without prior written permission of the Architect.

2. These Contract Documents are the property of the Architect. The Architect bears no responsibility for the interpretation of these documents by the Contractor. Upon written application the Architect will provide written/graphic clarification or supplementary information regarding the intent of the Contract Documents. The Architect will review Shop Drawings submitted by the Contractor for design conformance only.

Drawings are not to be scaled for construction. The Contractor is to verify all existing conditions and dimensions required to perform the work and report and discrepancies with the Contract Documents to the Architect before commencing

4. Positions of exposed finishes for mechanical or electrical devised, fitting and fixtures are indicated on architectural drawings. The location shown on the architectural drawing govern over the mechanical and electrical drawings. Those items not clearly located will be located as directed by the Architect.

5. These drawings are not to be used for construction unless noted below a

All work is to be carried out in conformance with the Code and Bylaws thorities having jurisdiction.

7. The Architect of these plans and specifications gives no warranty or representation to any party about the constructability of the building(s) types. When, All contractors or subcontractors must satisfy themselves when bidding and at all times ensure that they can properly construct the work represented by these plans.

No.	Issuance	Date
1	Client Review	

### WALLMANARCHITECTS

117 Peter Street, Suite 208 Toronto, Ontario M5V 2G9 t 416 340 1870 f 416 340 1871 info@wallmanarchitects.com

project north



proied

9825 YONGE STREET

RICHMOND HILL, ONTARIO

METROVIEW DEVELOPMENTS

title

1BR

August 27, 2021

1:48

project number

date

scale


drawn by

sheet

**UNIT T05** 

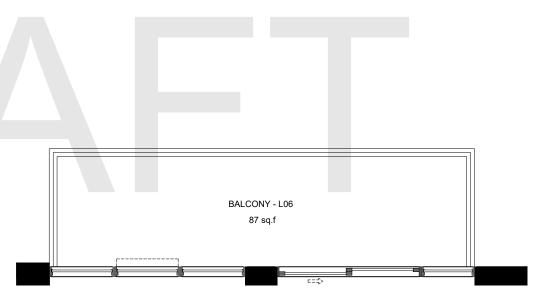
474 sq.f

1BR





**KEY PLAN - L05 - L06** 



**PLAN - L06** 

2BR 631 sq.f

- Copyright of this drawing is reserved by the Architect. The drawing, and all associated documents are instruments of service by the Architect. The drawing, and the information contained therein, may not be reproduced in whole or in part without prior written permission of the Architect.
- These Contract Documents are the property of the Architect. The Architect bears no responsibility for the interpretation of these documents by the Contractor. Upon written application the Architect will provide written/graphic clarification or supplementary information regarding the intent of the Contract Documents. The Architect will review Shop Drawings submitted by the Contractor for design conformance only.
- Drawings are not to be scaled for construction. The Contractor is to verify all existing conditions and dimensions required to perform the work and report and discrepancies with the Contract Documents to the Architect before commencing any work.
- 5. These drawings are not to be used for construction unless noted below as "Issued for Construction".
- All work is to be carried out in conformance with the Code and Bylaws of the Authorities having jurisdiction.
- 7. The Architect of these plans and specifications gives no warranty or representation to any party about the constructability of the building(s) represented by them. All contractors or subcontractors must satisfy themselves when bidding and at all times ensure that they can properly construct the work represented by these plans.

No.	Issuance	Date
1	Client Review	

### WALLMANARCHITECTS

117 Peter Street, Suite 208 Toronto, Ontario M5V 2G9 t 416 340 1870 f 416 340 1871 info@wallmanarchitects.com

project north



# 9825 YONGE STREET

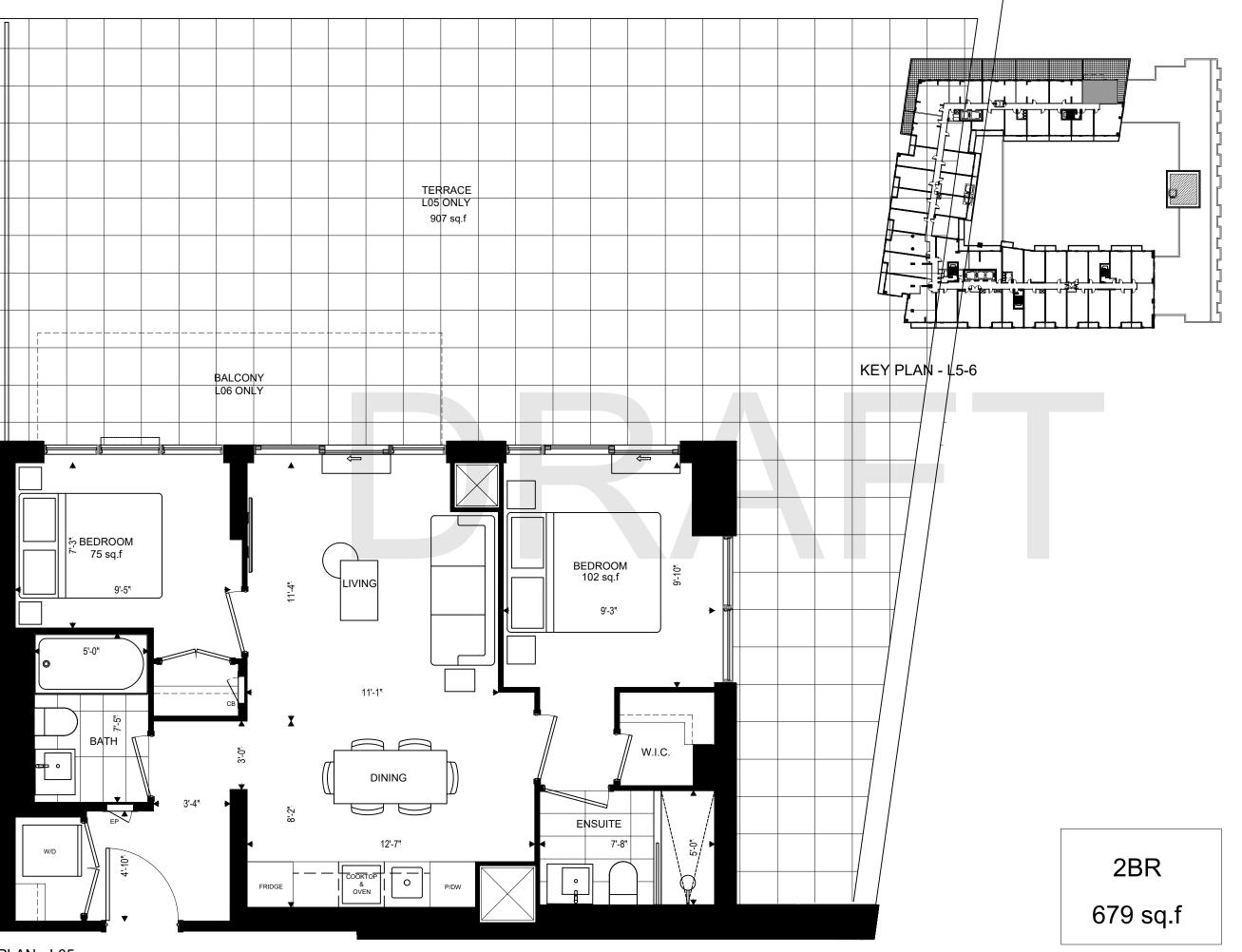
RICHMOND HILL, ONTARIO

METROVIEW DEVELOPMENTS

title

2BR

project number
date
scale
drawn by



 Copyright of this drawing is reserved by the Architect. The drawing, and all associated documents are instruments of service by the Architect. The drawing, and the information contained therein, may not be reproduced in whole or in part without prior written permission of the Architect.

These Contract Documents are the property of the Architect. The Architect bears no responsibility for the interpretation of these documents by the Contractor. Upon written application the Architect will provide written/graphic clarification or supplementary information regarding the intent of the Contract Documents. The Architect will review Shop Drawings submitted by the Contractor for design conformance only.

Drawings are not to be scaled for construction. The Contractor is to verify all existing conditions and dimensions required to perform the work and report and discrepancies with the Contract Documents to the Architect before commencing any work.

Positions of exposed finishes for mechanical or electrical devised, fitting and fixtures are indicated on architectural drawings. The location shown on the architectural drawing govern over the mechanical and electrical drawings. Those items not clearly located will be located as directed by the Architect.

These drawings are not to be used for construction unless noted below as "Issued for Construction".

6. All work is to be carried out in conformance with the Code and Bylaws of the Authorities having jurisdiction.

7. The Architect of these plans and specifications gives no warranty or representation to any party about the constructability of the building(s) represented by them. All contractors or subsorbractors must satisfy themselves when bidding and at all times ensure that they can properly construct the work represented by these plans.

No.	Issuance	Date
1	Client Review	
		_

#### WALLMANARCHITECTS

117 Peter Street, Suite 208 Toronto, Ontario M5V 2G9 t 416 340 1870 f 416 340 1871

info@wallmanarchitects.com

project north



-<del>--</del>

9825 YONGE STREET

RICHMOND HILL, ONTARIO

METROVIEW DEVELOPMENTS

title

2BR

18-13	project number
August 9, 2021	date
1:48	scale
	drawn by
	sheet