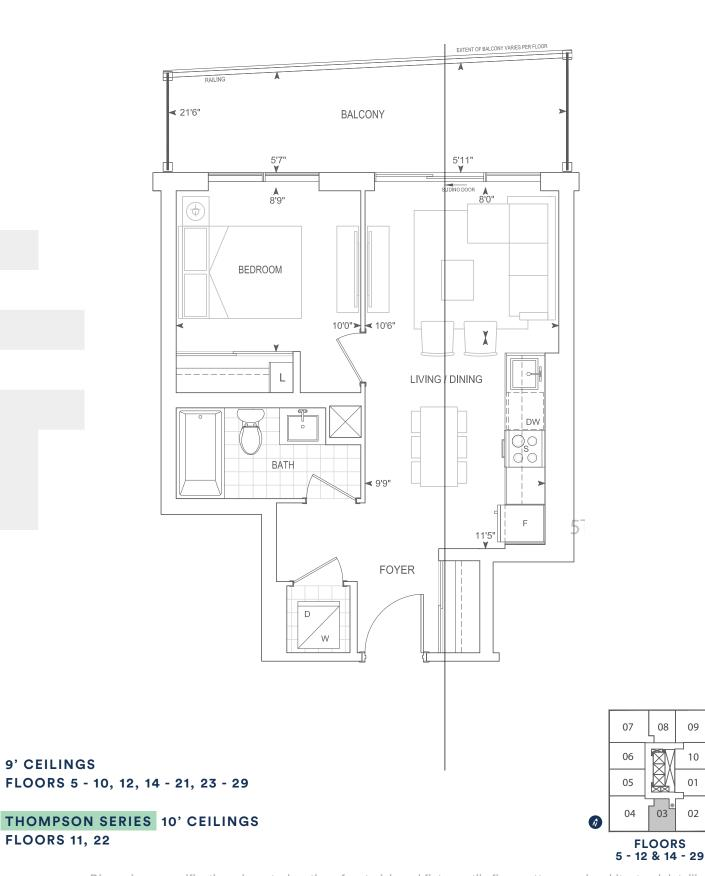




Tower Suites

9' CEILINGS



Dimensions, specifications, layouts, location of materials and fixtures, tile floor patterns and architectural detailing (including window size and location and door size, location and swing) are approximate only and are subject to change or modifications, without notice. Actual usable floor space varies from stated floor area. Orientation of suite may be reverse and Purchaser agrees to accept same. Balconies, terraces and patios are exclusive use common elements shown for display purposes only and location and size are subject to change without notice. All illustrations are artist concept only. The provisions of Schedule "X" of this Agreement, including Section 6 and 38 apply to this Schedule. E. & O.E. May 2023

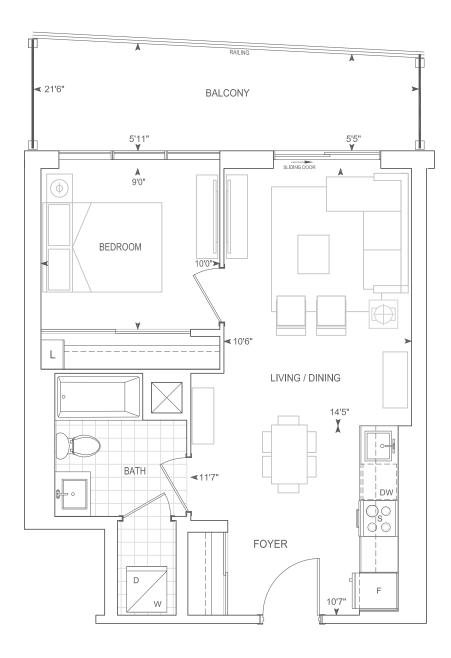
10

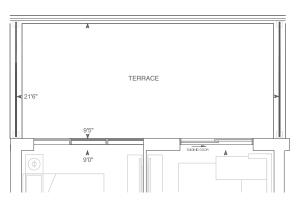
01

02


Exterior 120 sq.ft. Interior 555 sq.ft. Total 675 sq.ft. Terrace 207 sq.ft. Interior 555 sq.ft. Total 762 sq.ft.







FLOOR 5



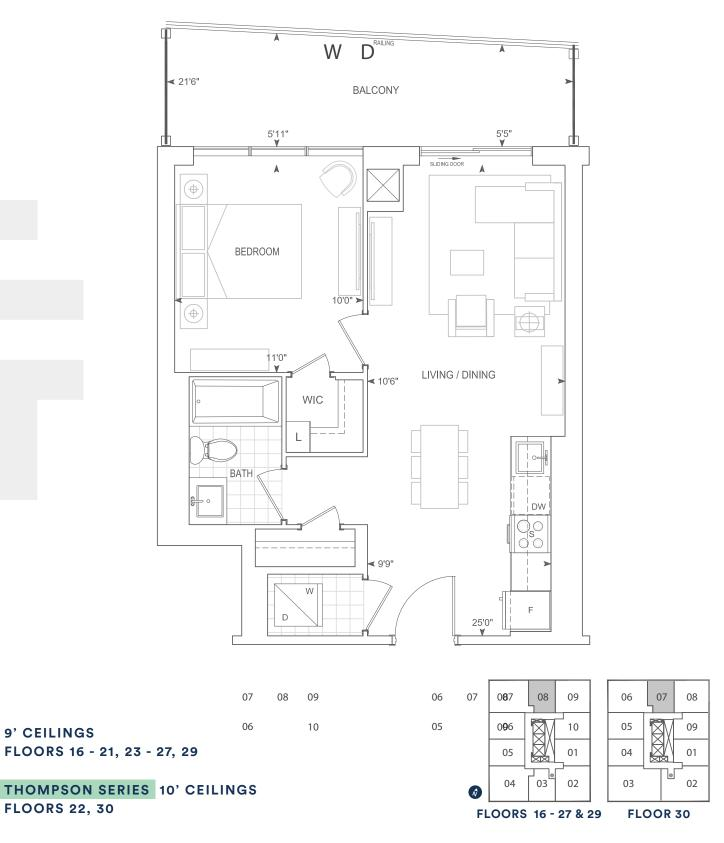
9' CEILINGS FLOORS 5 - 10, 12, 14-15, 28

THOMPSON SERIES 10' CEILINGS FLOOR 11

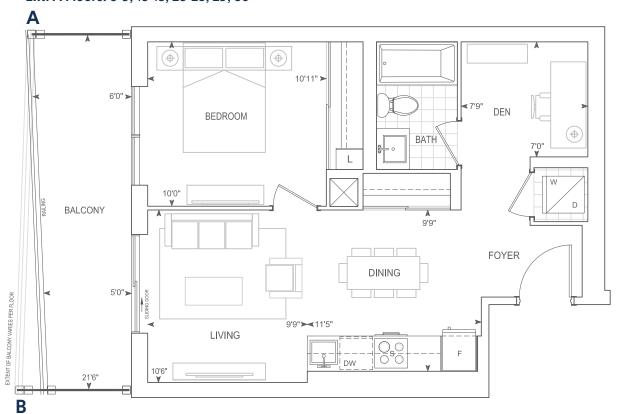
A555 1 BEDROOM

9' CEILINGS

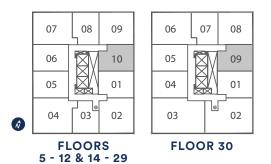
FLOORS 22, 30



Ext. A Floors: 5-9, 15-18, 23-25, 29, 30



Ext. B Floors: 10-12, 14, 19-22, 26-28

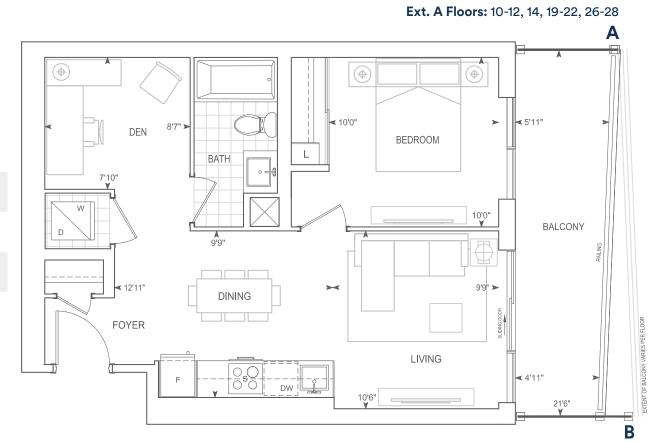


9' CEILINGS FLOORS 5 - 10, 12, 14 - 21, 23 - 29

THOMPSON SERIES 10' CEILINGS FLOORS 11, 22, 30

B614 1 BEDROOM + DEN

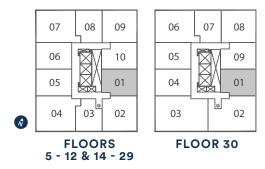
Exterior A 112 sq.ft. Interior 614 sq.ft. Total 726 sq.ft. Exterior B 130 sq.ft. Interior 614 sq.ft. Total 744 sq.ft.



Ext. B Floors: 5-9, 15-18, 23-25, 29, 30

9' CEILINGS FLOORS 5 - 10, 12, 14 - 21, 23 - 29

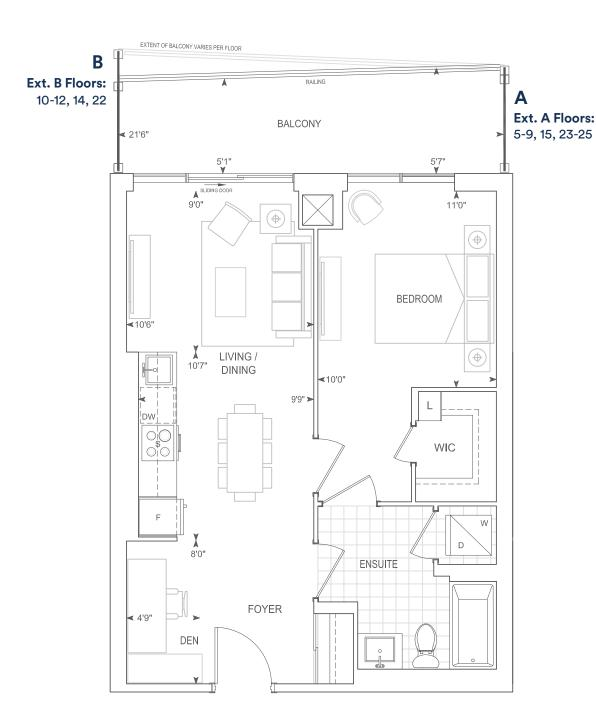
THOMPSON SERIES 10' CEILINGS FLOORS 11, 22, 30

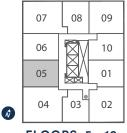


Exterior A 110 sq.ft. Interior 637 sq.ft. Total 747 sq.ft. Exterior B 129 sq.ft. Interior 637 sq.ft. Total 766 sq.ft.

B637-BF 1 bedroom + den

Barrier Free



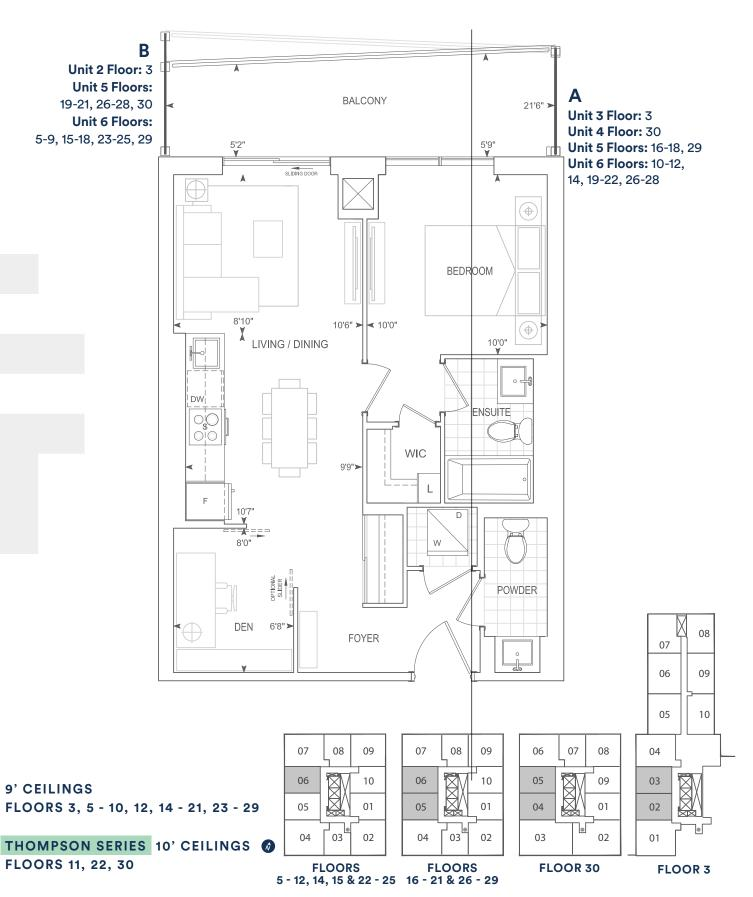


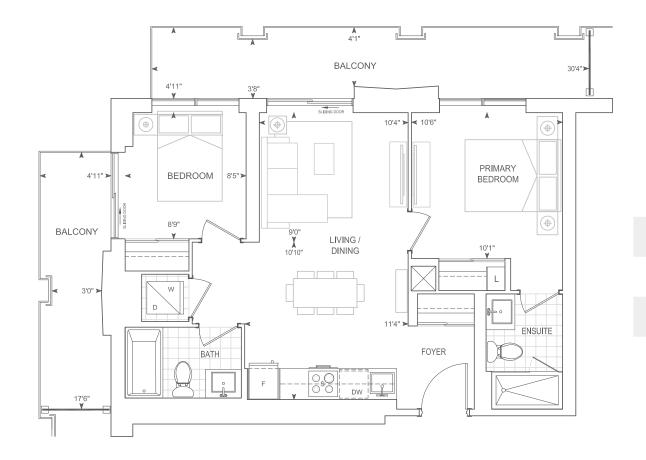
FLOORS 5 - 12, 14 - 15 & 22 - 25 9' CEILINGS FLOORS 5 - 10, 12, 14 - 15, 23 - 25

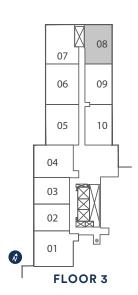
THOMPSON SERIES 10' CEILINGS FLOORS 11, 22

B637 1 BEDROOM + DEN

Exterior A 110 sq.ft. Interior 637 sq.ft. Total 747 sq.ft. Exterior B 129 sq.ft. Interior 637 sq.ft. Total 766 sq.ft.

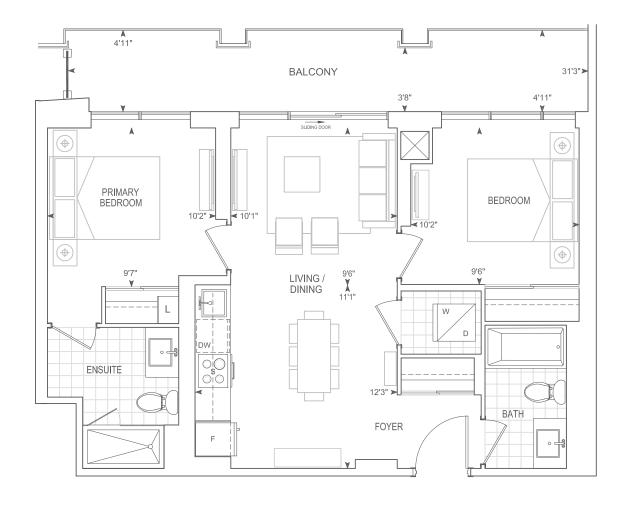


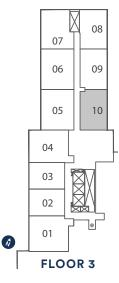




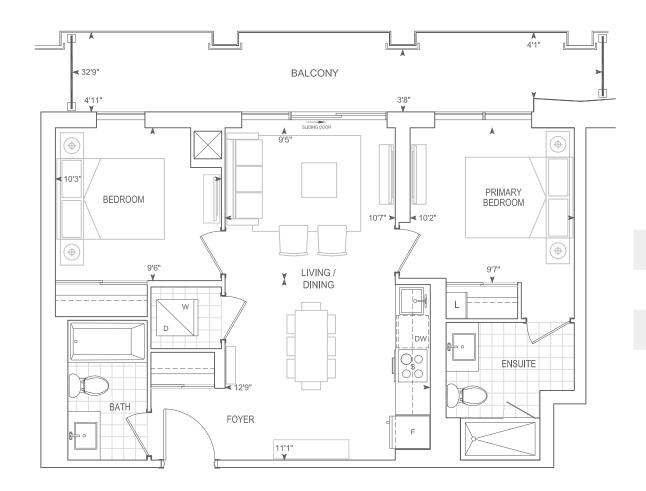
9' CEILINGS FLOOR 3

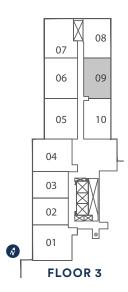
C735 **2 BEDROOM**





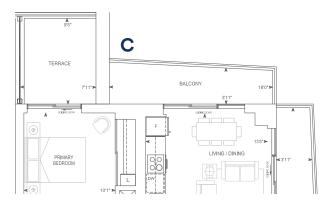
9' CEILINGS FLOOR 3





9' CEILINGS FLOOR 3

Exterior A 227 sq.ft. Interior 756 sq.ft. Total 983 sq.ft. Exterior B 421 sq.ft. Interior 756 sq.ft. Total 1,177 sq.ft. Exterior C 258 sq.ft. Interior 756 sq.ft. Total 1,014 sq.ft.

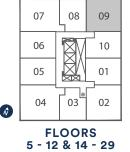


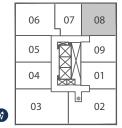
FLOOR 5 Ext. C

EXTENT OF BALCONY VARIES PER FLOOR **Ext. B Floors:** 10-12, 14, 19-22, 26-28 **Ext. A Floors:** 6-9, 15-18, BALCONY 31'5" 23-25, 29, 30 13'5"➤ LIVING / DINING PRIMARY 4 BALCONY ENSUITE BEDROOM 8'6' FOYER ф (4)

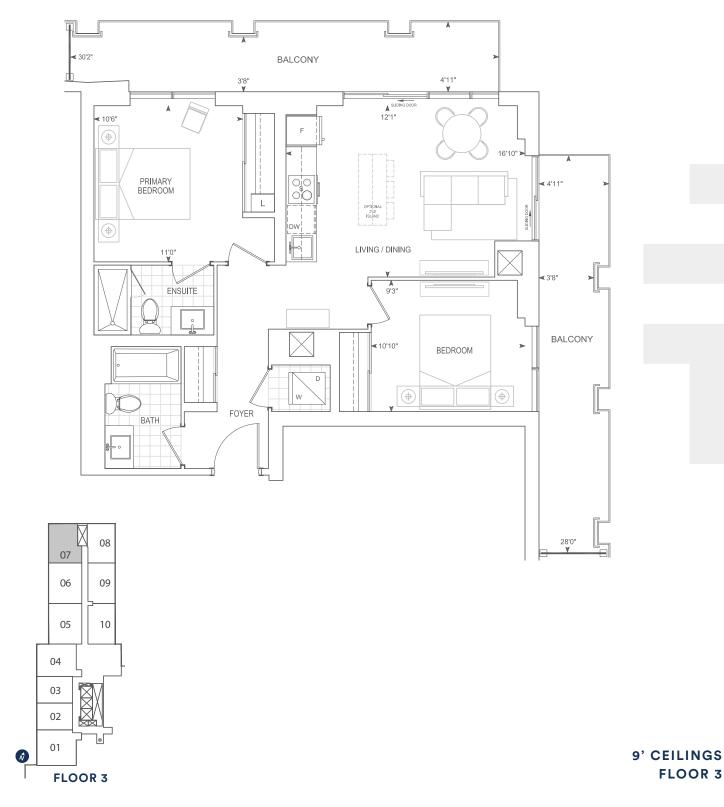
9' CEILINGS FLOORS 5 - 10, 12, 14 - 21, 23 - 29

THOMPSON SERIES 10' CEILINGS FLOORS 11, 22, 30





ORS FLOOR 30




C812-BF **2 BEDROOM**Barrier Free

Exterior A 240 sq.ft. Interior 812 sq.ft. Total 1,052 sq.ft. Exterior B 435 sq.ft. Interior 812 sq.ft. Total 1,247 sq.ft.

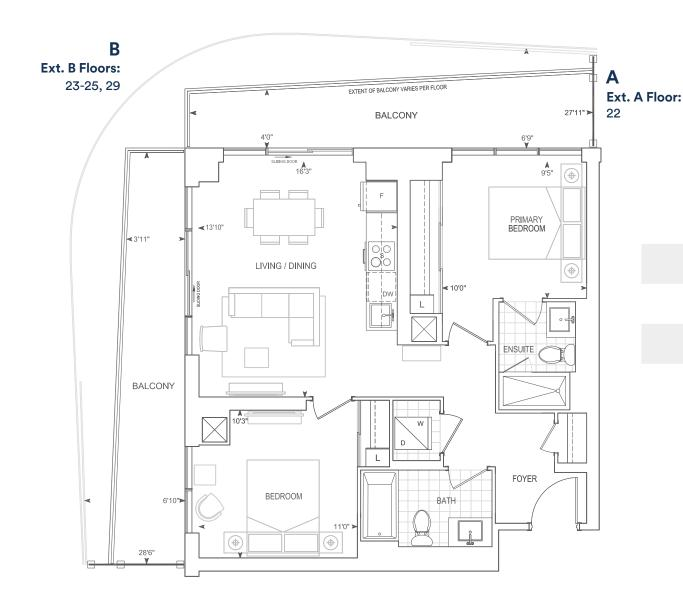
B **Ext. B Floors:** EXTENT OF BALCONY VARIES PER FLOOR 5-9, 15-18 **Ext. A Floors:** 27'11" BALCONY 10-12, 14, 19-21, 26-28 (ф) PRIMARY **BEDROOM** LIVING / DINING 14'4' ENSUITE BALCONY FOYER BEDROOM BATH

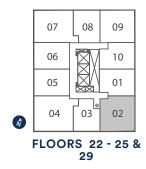
9' CEILINGS FLOORS 5 - 10, 12, 14 - 21, 26 - 28

THOMPSON SERIES 10' CEILINGS FLOOR 11



FLOORS 5 - 12, 14 - 21 & 26 - 28



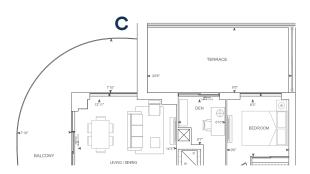


9' CEILINGS FLOORS 23 - 25, 29

THOMPSON SERIES 10' CEILINGS FLOOR 22

D880 2 BEDROOM + DEN

Exterior A 248 sq.ft. Interior 880 sq.ft. Total 1,128 sq.ft. Exterior B 450 sq.ft. Interior 880 sq.ft. Total 1,330 sq.ft. Exterior C 489 sq.ft. Interior 880 sq.ft. Total 1,369 sq.ft.




FLOOR 5 Ext. C

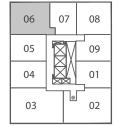
B EXTENT OF BALCONY VARIES PER FLOOR **Ext. B Floors: Ext. A Floors:** 6-9, 15-18, 10-12, 14, 19-22, 23-25, 29, 30 BALCONY 26-28 (0) DEN BEDROOM LIVING / DINING BALCONY PRIMARY BEDROOM **≺**11'2" FOYER (0)

9' CEILINGS FLOORS 5 - 10, 12, 14 - 21, 23 - 29

THOMPSON SERIES 10' CEILINGS FLOORS 11, 22, 30



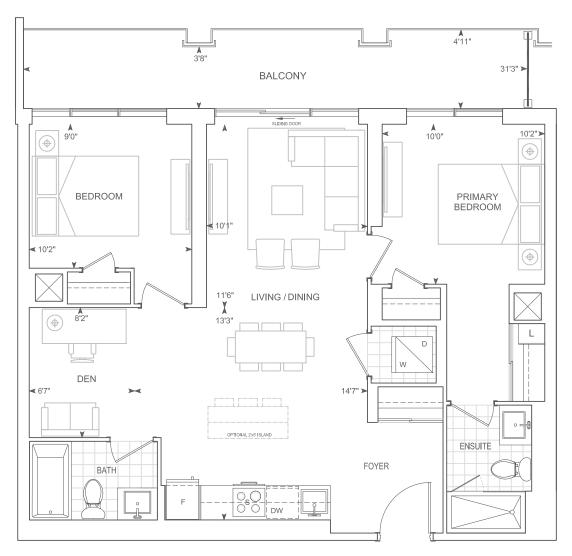


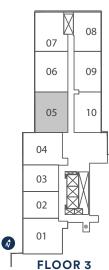


FLOOR 30

D902

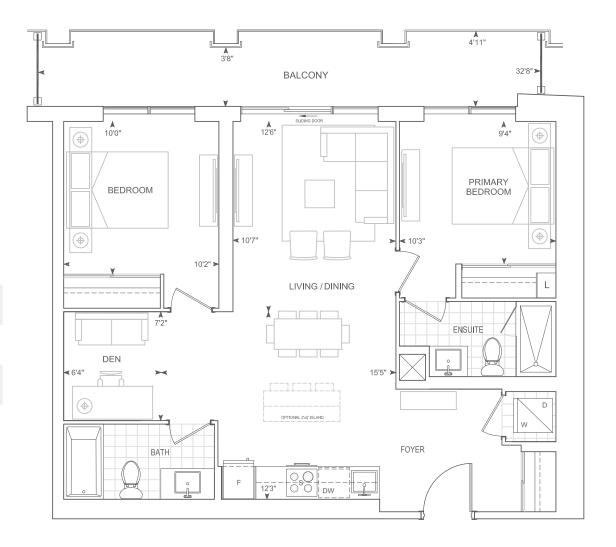
2 BEDROOM + DEN

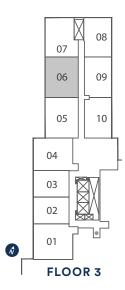




9' CEILINGS FLOOR 3

D903 **2 BEDROOM** + **DEN**



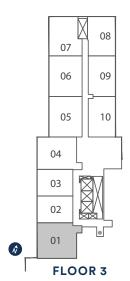


9' CEILINGS FLOOR 3

D956

2 BEDROOM + DEN

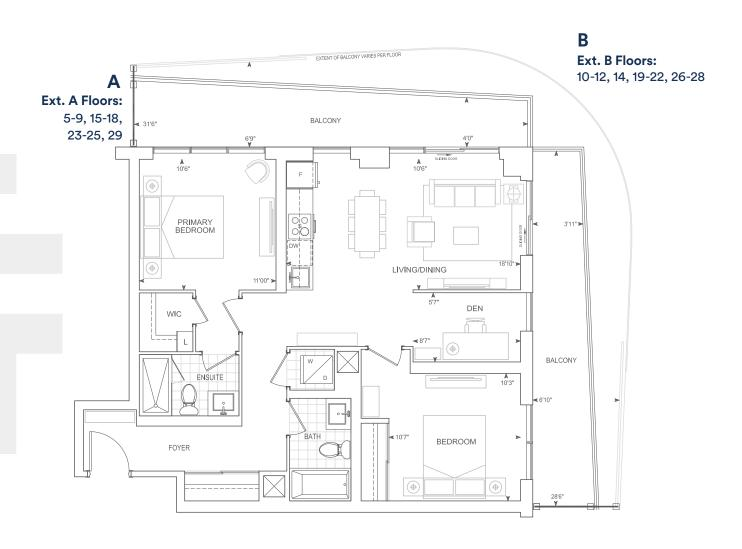




9' CEILINGS FLOOR 3

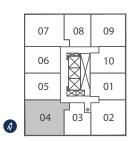
D957 2 BEDROOM + DEN

Exterior A 261 sq.ft. Interior 957 sq.ft. Total 1,218 sq.ft. Exterior B 459 sq.ft. Interior 957 sq.ft. Total 1,416 sq.ft.



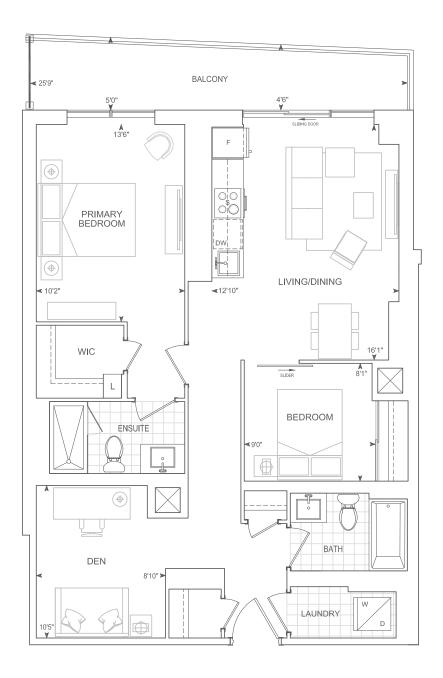
9' CEILINGS FLOORS 5 - 10, 12, 14 - 21, 23 - 29

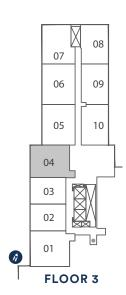
THOMPSON SERIES 10' CEILINGS FLOORS 11, 22



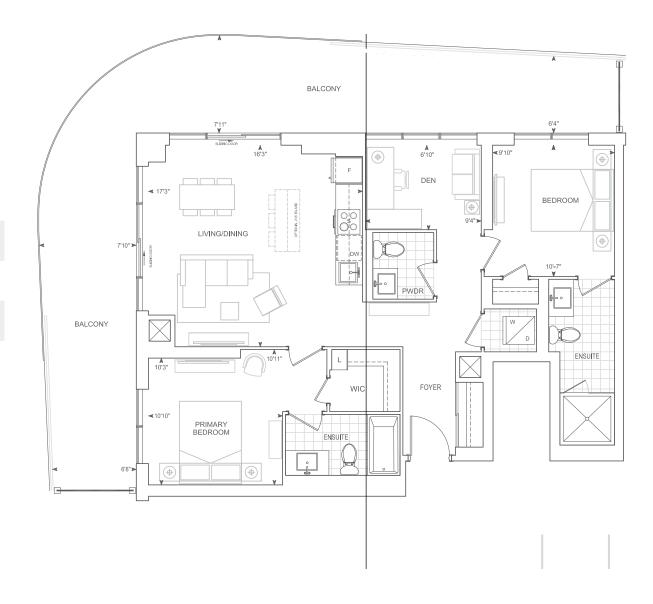
FLOORS 5 - 12 & 14 - 29

2 BEDROOM + DEN

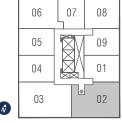




9' CEILINGS FLOOR 3

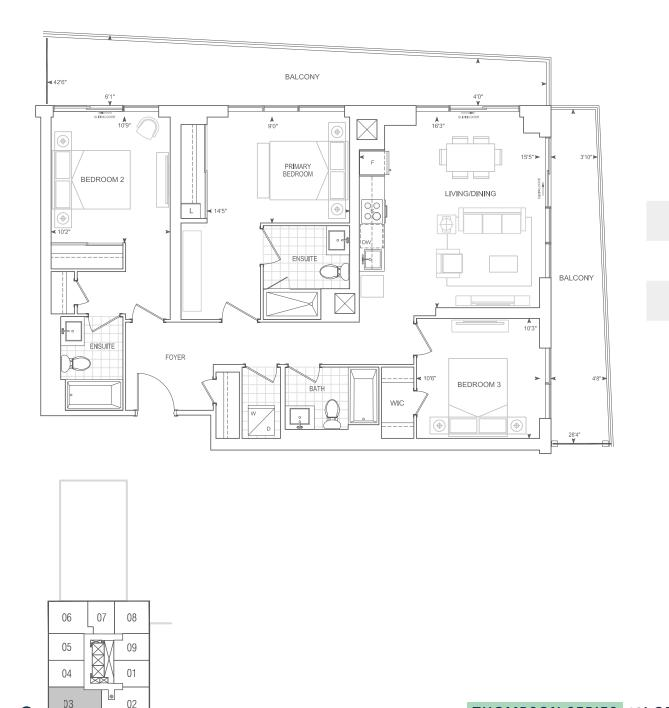


THOMPSON SERIES 10' CEILINGS FLOOR 30



FLOOR 30

E1227-BF **3 BEDROOM**Barrier Free



THOMPSON SERIES 10' CEILINGS FLOOR 30

Dimensions, specifications, layouts, location of materials and fixtures, tile floor patterns and architectural detailing (including window size and location and door size, location and swing) are approximate only and are subject to change or modifications, without notice. Actual usable floor space varies from stated floor area. Orientation of suite may be reverse and Purchaser agrees to accept same. Balconies, terraces and patios are exclusive use common elements shown for display purposes only and location and size are subject to change without notice. All illustrations are artist concept only. The provisions of Schedule "X" of this Agreement, including Section 6 and 38 apply to this Schedule. E. & O.E. May 2023

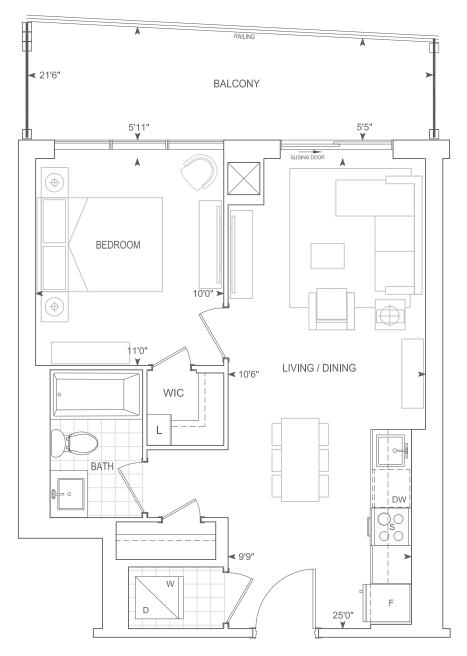
(v)

FLOOR 30

Penthouse Suites & Townhomes



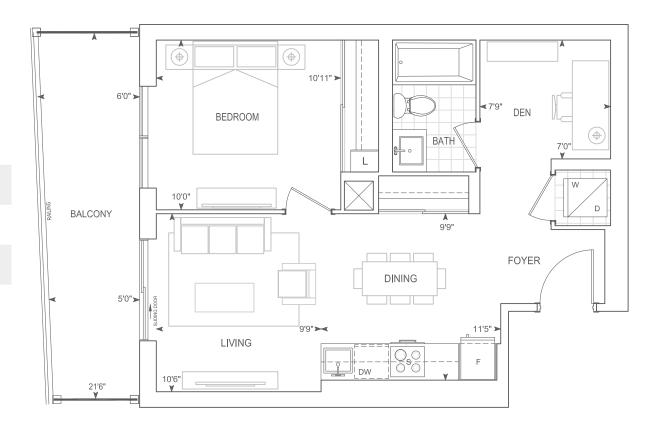
A555 PH 1BEDROOM

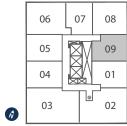




PENTHOUSE 10' CEILINGS

Exterior 110 sq.ft. Interior 595 sq.ft. Total 705 sq.ft.



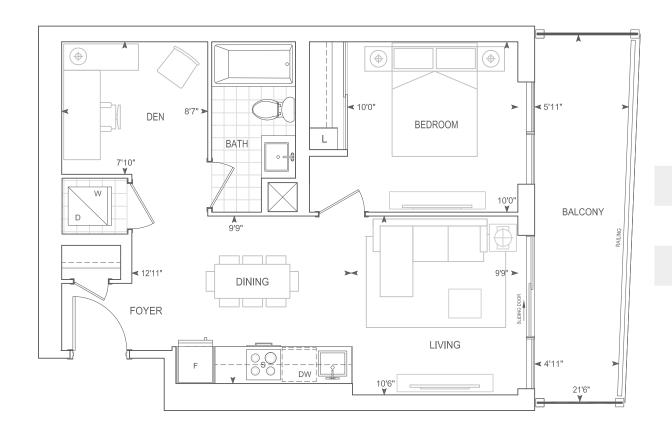



PENTHOUSE

PENTHOUSE 10' CEILINGS

B614 PH

1 BEDROOM + DEN

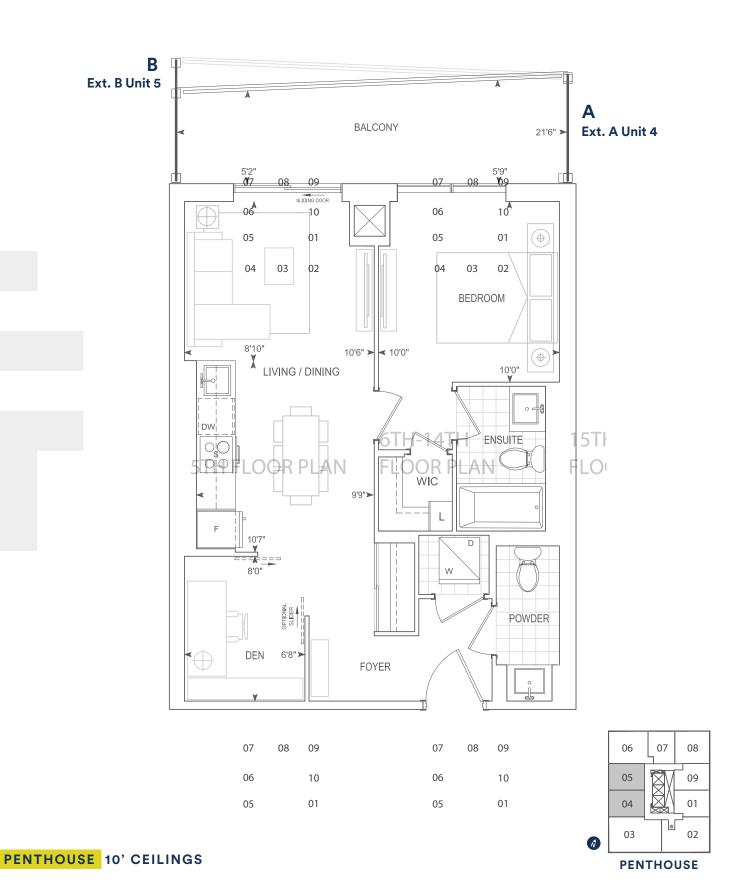


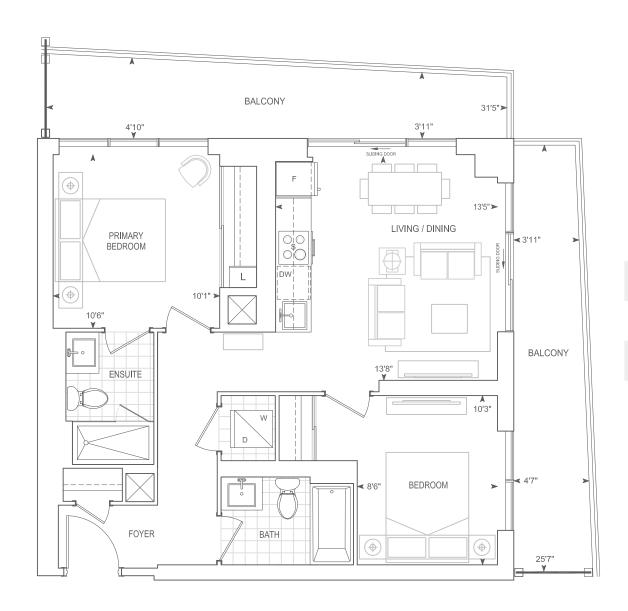


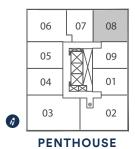
PENTHOUSE 10' CEILINGS

B637 PH 1 BEDROOM + DEN

Exterior A 110 sq.ft. Interior 637 sq.ft. Total 747 sq.ft. Exterior B 129 sq.ft. Interior 637 sq.ft. Total 766 sq.ft.







PENTHOUSE 10' CEILINGS

Exterior 450 sq.ft. Interior 880 sq.ft. Total 1,330 sq.ft.



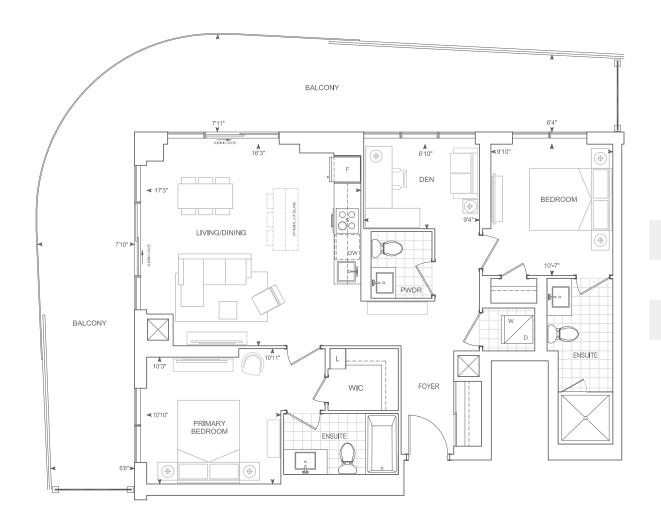



PENTHOUSE

PENTHOUSE 10' CEILINGS

D1062 PH

2 BEDROOM + DEN





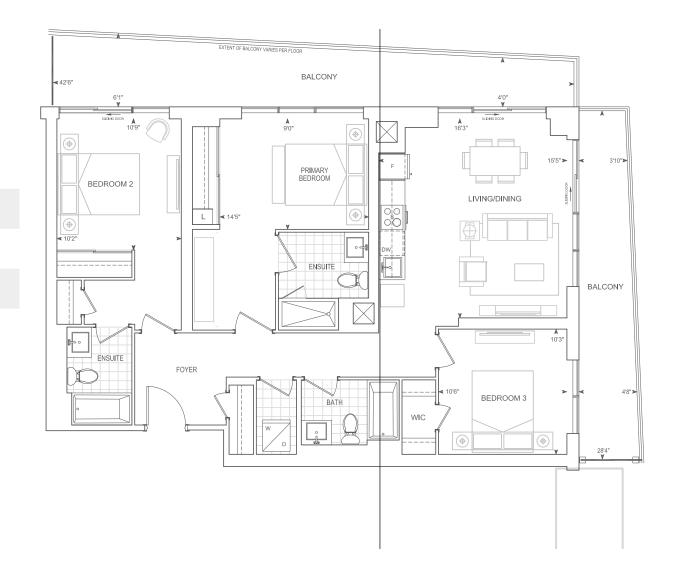
PENTHOUSE 10' CEILINGS

E1227-BF PH

Exterior 321 sq.ft. Interior 1,227 sq.ft. Total 1,548 sq.ft.

3 BEDROOM

Barrier Free



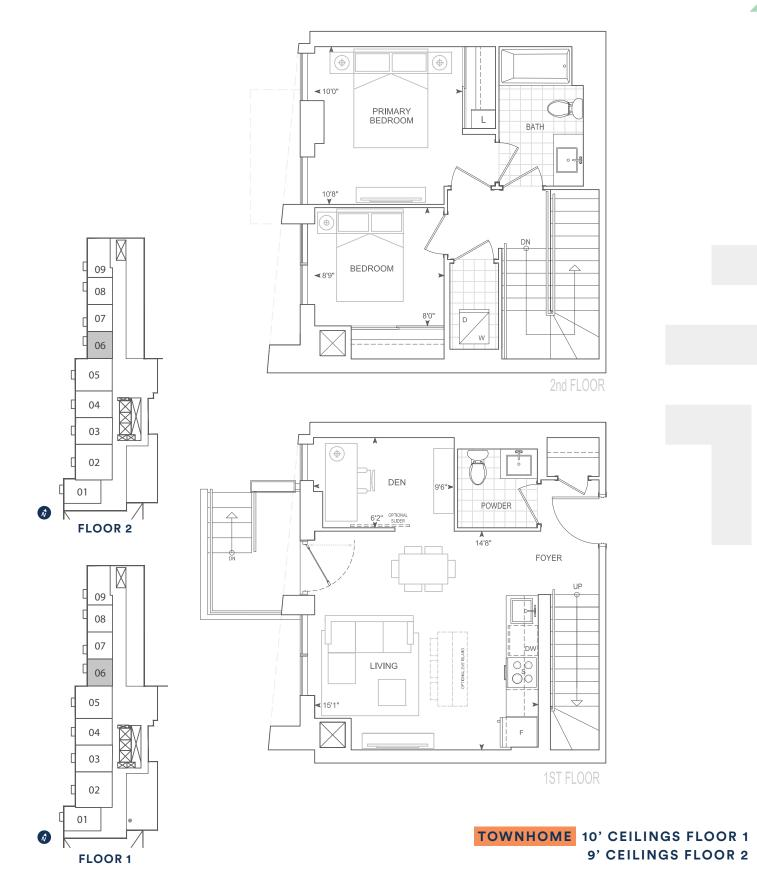


PENTHOUSE

PENTHOUSE 10' CEILINGS

TH919

2 BEDROOM + DEN



Exterior 23 sq.ft. Interior 920 sq.ft. Total 943 sq.ft.



FLOOR 1

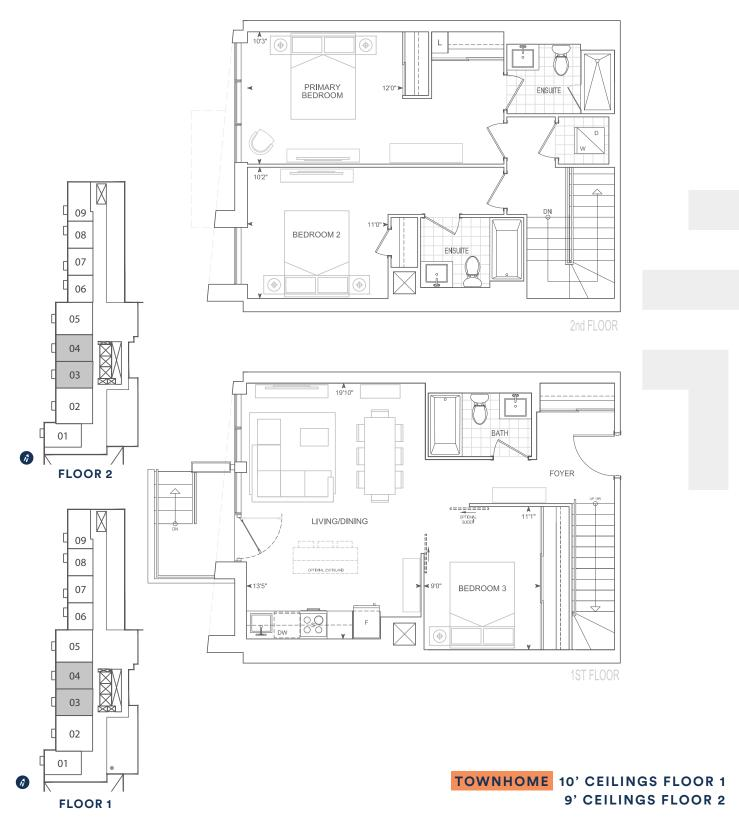
FLOOR 2

TOWNHOME 10' CEILINGS FLOOR 1 9' CEILINGS FLOOR 2

Dimensions, specifications, layouts, location of materials and fixtures, tile floor patterns and architectural detailing (including window size and location and door size, location and swing) are approximate only and are subject to change or modifications, without notice. Actual usable floor space varies from stated floor area. Orientation of suite may be reverse and Purchaser agrees to accept same. Balconies, terraces and patios are exclusive use common elements shown for display purposes only and location and size are subject to change without notice. All illustrations are artist concept only. The provisions of Schedule "X" of this Agreement, including Section 6 and 38 apply to this Schedule. E. & O.E. May 2023

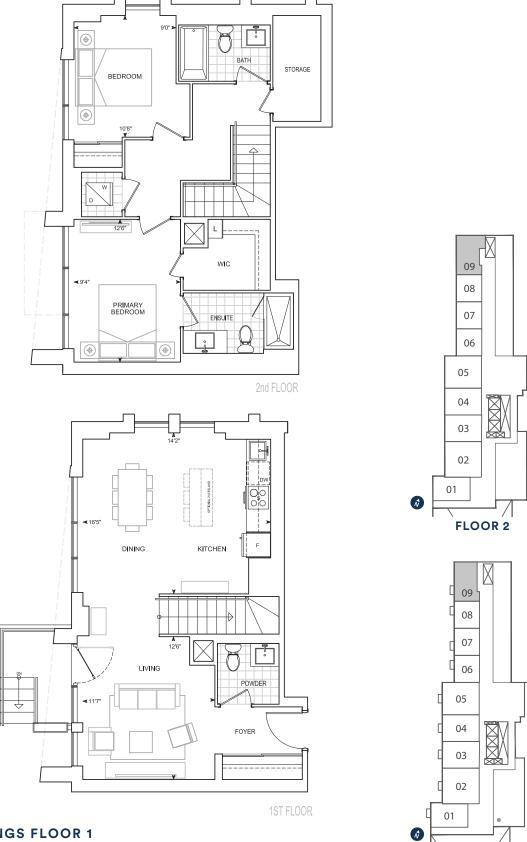
LIVING/DINING

TH1299



TH1315 **2 BEDROOM**

Exterior 23 sq.ft. Interior 1,315 sq.ft. Total 1,338 sq.ft.

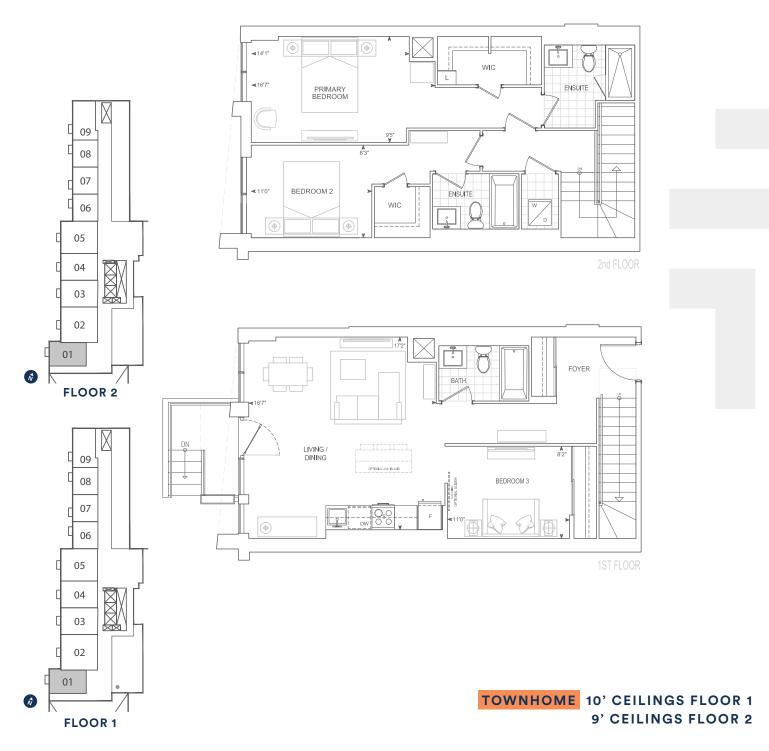


TOWNHOME 10' CEILINGS FLOOR 1
9' CEILINGS FLOOR 2

Dimensions, specifications, layouts, location of materials and fixtures, tile floor patterns and architectural detailing (including window size and location and door size, location and swing) are approximate only and are subject to change or modifications, without notice. Actual usable floor space varies from stated floor area. Orientation of suite may be reverse and Purchaser agrees to accept same. Balconies, terraces and patios are exclusive use common elements shown for display purposes only and location and size are subject to change without notice. All illustrations are artist concept only. The provisions of Schedule "X" of this Agreement, including Section 6 and 38 apply to this Schedule. E. & O.E. May 2023

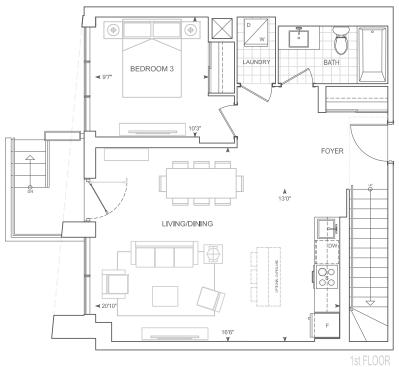
FLOOR 1

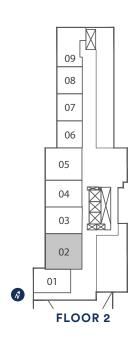
TH1405

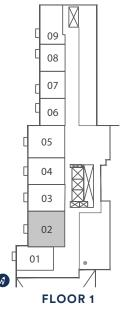


TH1531 **3 BEDROOM**









TOWNHOME 10' CEILINGS FLOOR 1 9' CEILINGS FLOOR 2

TH1733

