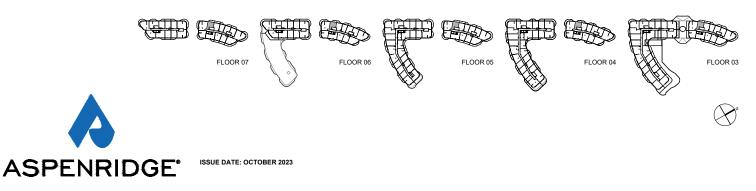
SUITE TYPE 1A



SUITE AREA	459 sq.ft
BALCONY AREA	86 - 107 sq.ft
SUITE ON FLOORS	03 - 07
SUITE NO.	302, 402, 502 602, 702
SUITE AS SHOWN	302
SUITE AREA	459 sq.ft
BALCONY AREA	107 sq.ft
COMBINED AREA	565 sq.ft

BALCONY

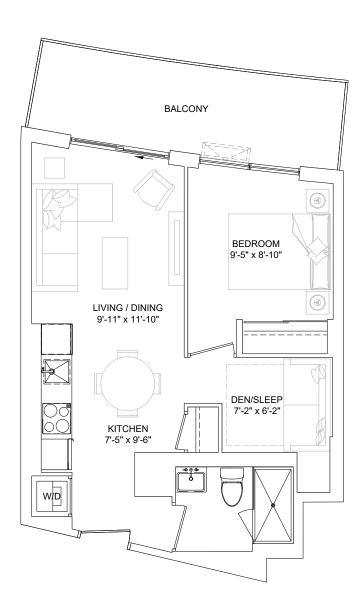


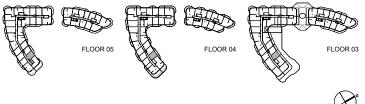
SUITE TYPE 1A-D



SUITE AREA 529 sq.ft BALCONY/TERRACE 73 - 132 sq.ft **SUITE ON FLOORS** 03, 04, 05 SUITE NO. 318, 421, 521

SUITE AS SHOWN SUITE AREA BALCONY AREA COMBINED AREA 421 529 sq.ft 118 sq.ft 647 sq.ft





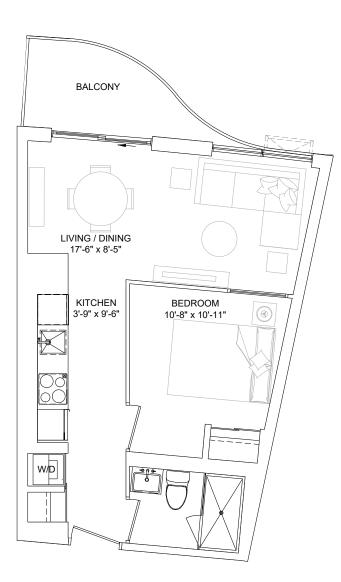


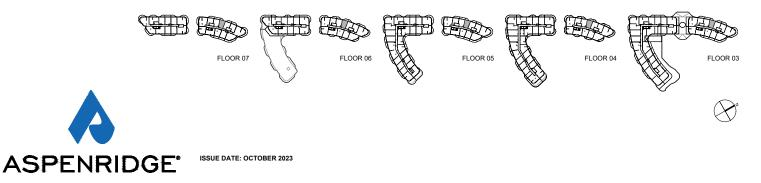
SUITE TYPE 1B



SUITE AREA	461 sq.ft
BALCONY AREA	57 - 83 sq.ft
SUITE ON FLOORS	03 - 07
SUITE NO.	304, 404, 504
	604, 704

SUITE AS SHOWN SUITE AREA BALCONY AREA COMBINED AREA 304 461 sq.ft 57 sq.ft 518 sq.ft





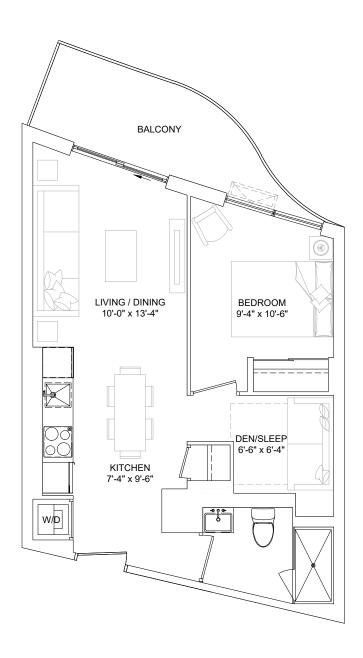
SUITE TYPE 1B-D

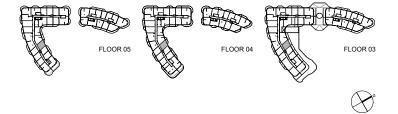


SUITE AREA 536 sq.ft BALCONY/TERRACE 51 - 138 sq.ft **SUITE ON FLOORS** 03, 04, 05 SUITE NO. 319, 419, 519

SUITE AS SHOWN SUITE AREA BALCONY AREA COMBINED AREA

319 536 sq.ft 88 sq.ft 624 sq.ft







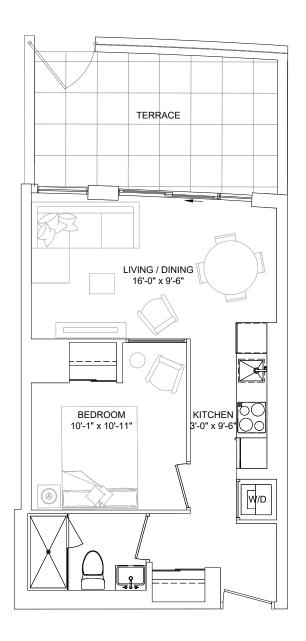
SUITE TYPE 1C



SUITE AREA	466 sq.ft
TERRACE AREA	154 sq.ft
SUITE ON FLOORS	01
SUITE NO.	102

COMBINED AREA

620 sq.ft



DISCLAIMER: DRAWINGS ARE NOT TO SCALE, MATERIALS, SPECIFICATIONS AND FLOOR PLANS ARE SUBJECT TO CHANGE WITHOUT NOTICE. ALL RENDERING ARE ARTISTS CONCEPTIONS. ALL AREAS AND STATED ROOM DIMENSIONS ARE APPROXIMATE. ACTUALUSABLE FLOOR SPACE MAY VARY FROM THE STATED FLOOR AREA. FLOOR AREA MEASURED IN ACCORDANCE WITH TARION WARRANTY CORPORATION BULLETIN #22. E.&O.E. BALCONY SIZES AND CONFIGURATIONS VARY DEPENDING ON FLOOR LEVEL LOCATIONS.



FLOOR OT

SUITE TYPE 1C-D



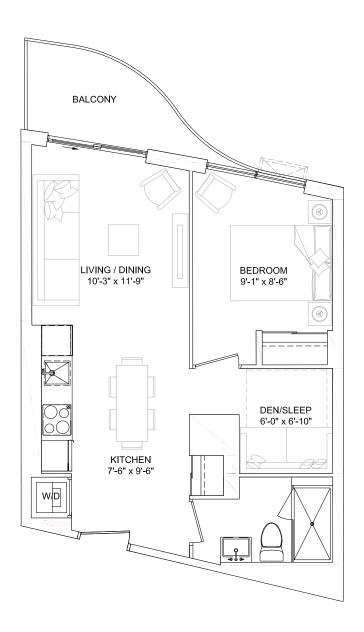
 SUITE AREA
 536 sq.ft

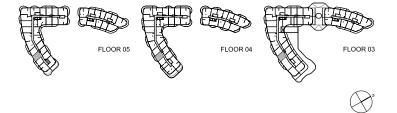
 BALCONY AREA
 57 - 102 sq.ft

 SUITE ON FLOORS
 03, 04, 05

 SUITE NO.
 324, 425, 525

SUITE AS SHOWN SUITE AREA BALCONY AREA COMBINED AREA 224 536 sq.ft 57 sq.ft 593 sq.ft







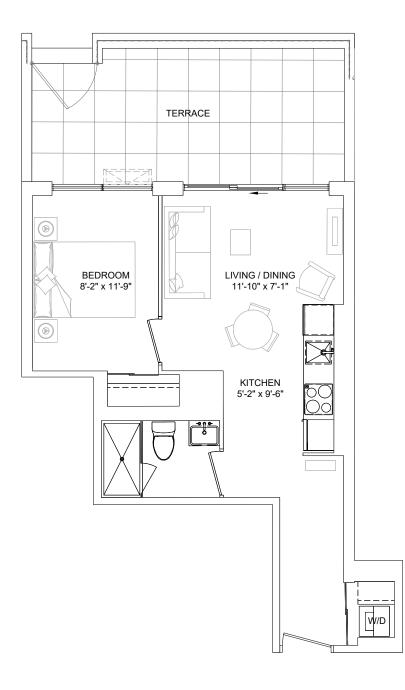
SUITE TYPE 1D



SUITE AREA	467 sq.ft
TERRACE AREA	189 sq.ft
SUITE ON FLOORS	01
SUITE NO.	118

COMBINED AREA

657 sq.ft







SUITE TYPE 1D-D



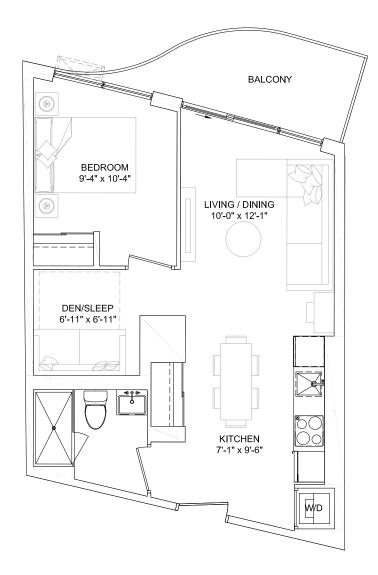
 SUITE AREA
 543 sq.ft

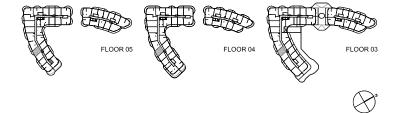
 BALCONY AREA
 72 - 95 sq.ft

 SUITE ON FLOORS
 03, 04, 05

 SUITE NO.
 325, 426, 526

SUITE AS SHOWN SUITE AREA BALCONY AREA COMBINED AREA 325 543 sq.ft 72 sq.ft 615 sq.ft







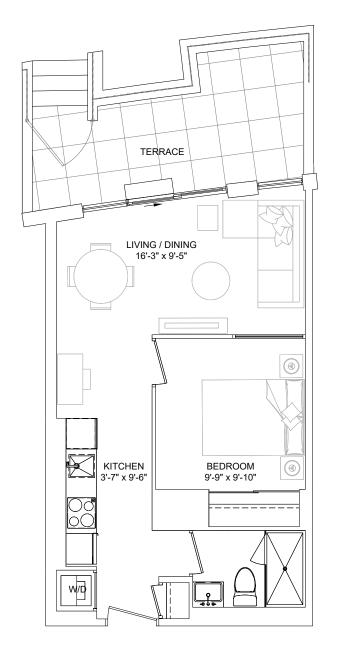
SUITE TYPE 1E



SUITE AREA	481 sq.ft
TERRACE AREA	140 sq.ft
SUITE ON FLOORS	01
SUITE NO.	116

COMBINED AREA

621 sq.ft





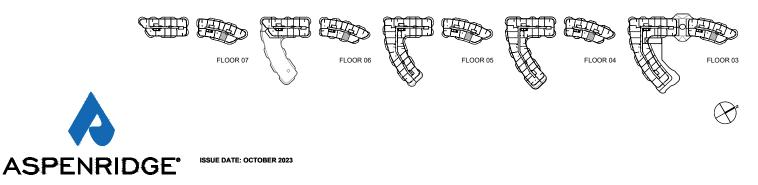


SUITE TYPE 1E-D



SUITE AREA	545 sq.ft
BALCONY AREA	101 - 122 sq.ft
SUITE ON FLOORS	03 - 07
SUITE NO.	309, 409, 509, 609, 709
SUITE AREA	545 sq.ft
BALCONY AREA	122 sq.ft
COMBINED AREA	666 sq.ft

BALCONY N---- $\geq \downarrow \leq \downarrow \downarrow$ \odot LIVING / DINING BEDROOM 10'-0" x 8'-3" 10'-0" x 13'-3" \odot KITCHEN DEN/SLEEP 7'-5" x 9'-6" 6'-0" x 7'-5" Ŕ ЪC)cw/d



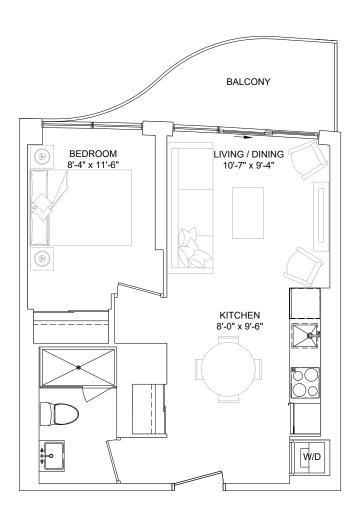
SUITE TYPE 1F



SUITE AREA	483 sq.ft
BALCONY AREA	67 sq.ft
SUITE ON FLOORS	03
SUITE NO.	322

COMBINED AREA

550 sq.ft





思し FLOOR 03

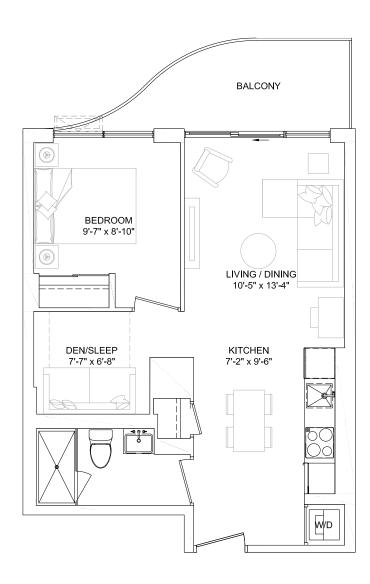


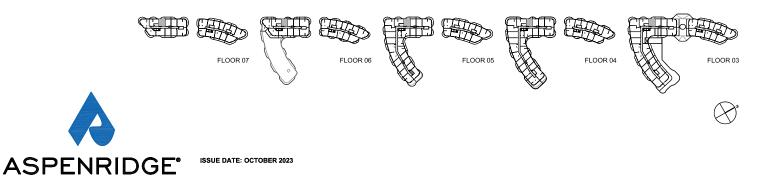
SUITE TYPE 1F-D



SUITE AREA	553 sq.ft
BALCONY AREA	45 - 78 sq.ft
SUITE ON FLOORS	03 - 07
SUITE NO.	333, 434, 534, 620, 720
	020,720

SUITE AS SHOWN SUITE AREA BALCONY AREA COMBINED AREA 333 553 sq.ft 78 sq.ft 631 sq.ft





SUITE TYPE 1G



 SUITE AREA
 498 sq.ft

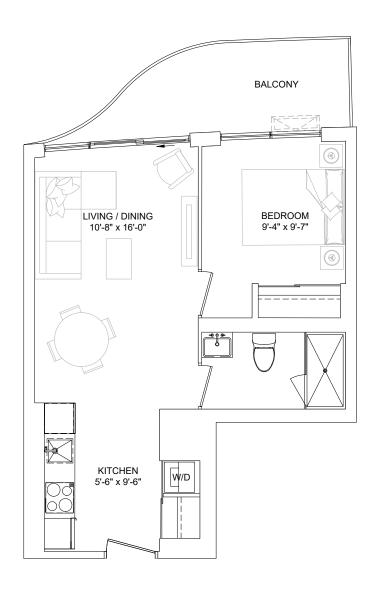
 BALCONY AREA
 58 - 87 sq.ft

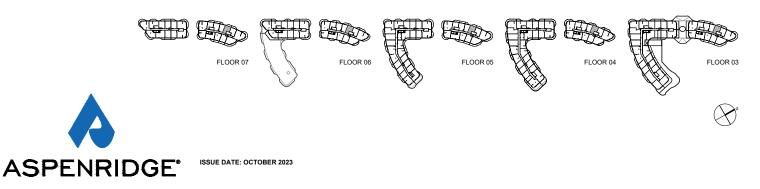
 SUITE ON FLOORS
 03 - 07

 SUITE NO.
 305, 405, 505

 605, 705

SUITE AS SHOWN SUITE AREA BALCONY AREA COMBINED AREA 305 498 sq.ft 87 sq.ft 586 sq.ft

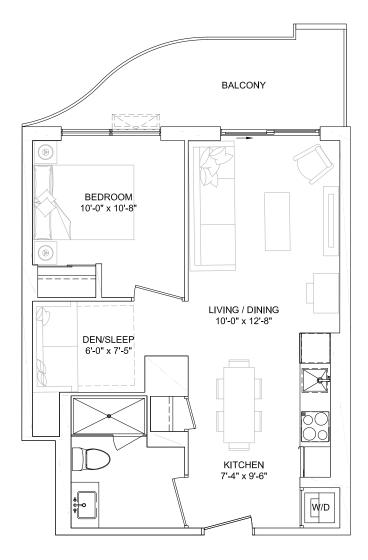


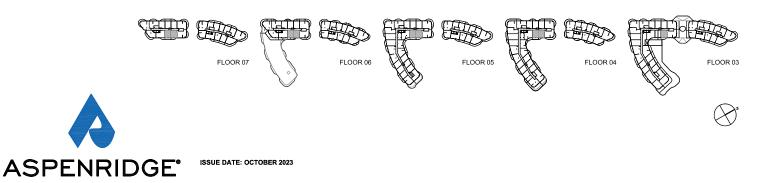


SUITE TYPE 1G-D (BF)



SUITE AREA	549 - 561 sq.ft
BALCONY AREA	45 - 123 sq.ft
SUITE ON FLOORS	03 - 07
SUITE NO.	314, 414, 415,
	514, 515, 614,
	615, 714, 715
SUITE AS SHOWN	314
SUITE AREA BALCONY AREA	556 sq.ft 97 sq.ft
COMBINED AREA	646 sq.ft





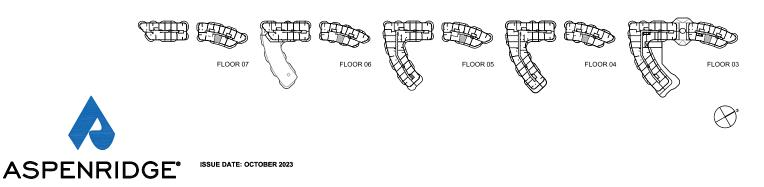
SUITE TYPE 1H-D



SUITE AREA	558 sq.ft
BALCONY AREA	43 - 105 sq.ft
SUITE ON FLOORS	03 - 07
SUITE NO.	310, 410, 510,
	610, 710

SUITE AS SHOWN SUITE AREA BALCONY AREA COMBINED AREA 310 558 sq.ft 105 sq.ft 663 sq.ft







SUITE TYPE 1J



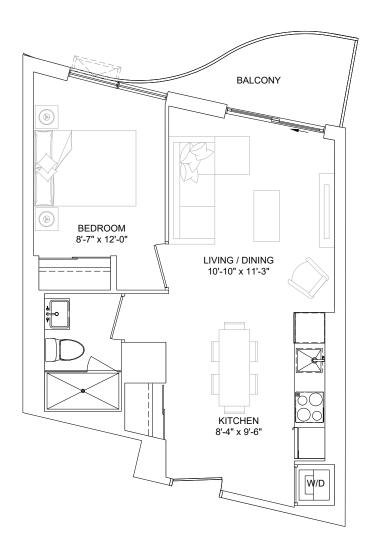
 SUITE AREA
 502 sq.ft

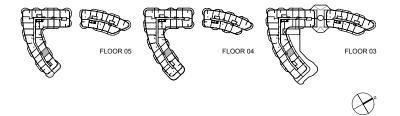
 BALCONY-TERRACE
 51 - 135 sq.ft

 SUITE ON FLOORS
 03 - 05

 SUITE NO.
 317, 420, 520

SUITE AS SHOWN SUITE AREA BALCONY AREA COMBINED AREA 420 502 sq.ft 51 sq.ft 552 sq.ft







SUITE TYPE 1K



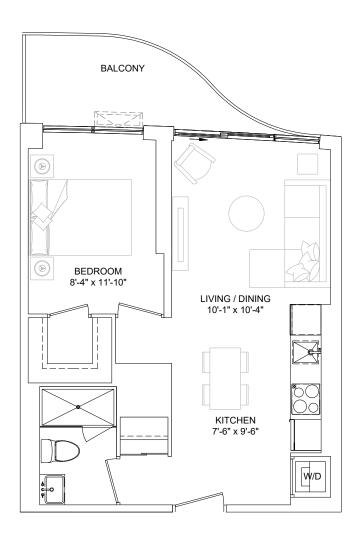
 SUITE AREA
 506 sq.ft

 BALCONY/TERRACE
 71/191 sq.ft

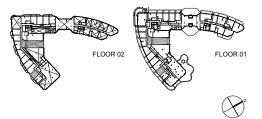
 SUITE ON FLOORS
 01, 02

 SUITE NO.
 109, 207

SUITE AS SHOWN SUITE AREA BALCONY AREA COMBINED AREA 207 506 sq.ft 71 sq.ft 577 sq.ft



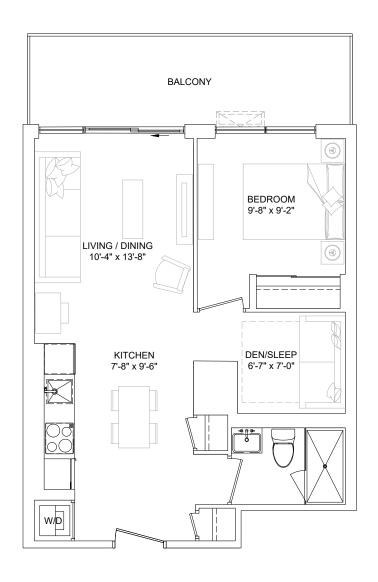


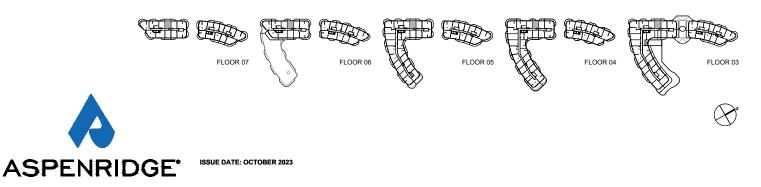


SUITE TYPE 1K-D



SUITE AREA	559 sq.ft
BALCONY AREA	58 - 123 sq.ft
SUITE ON FLOORS	03 - 07
SUITE NO.	334, 435, 535,
SUITE AS SHOWN SUITE AREA BALCONY AREA COMBINED AREA	621, 721 ³³⁴ 559 sq.ft 123 sq.ft 681 sq.ft





SUITE TYPE 1L



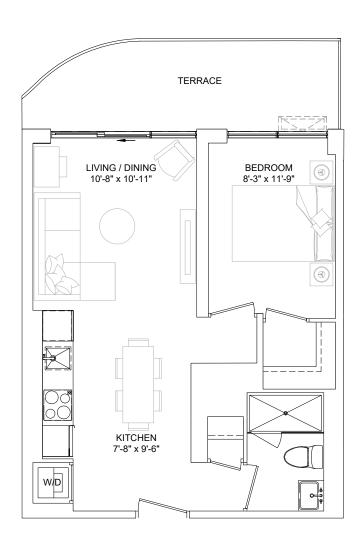
 SUITE AREA
 511 sq.ft

 BALCONY/TERRACE
 115/191 sq.ft

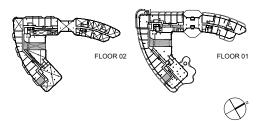
 SUITE ON FLOORS
 01,02

 SUITE NO.
 108,206

SUITE AS SHOWN SUITE AREA BALCONY AREA COMBINED AREA 206 511 sq.ft 115 sq.ft 626 sq.ft





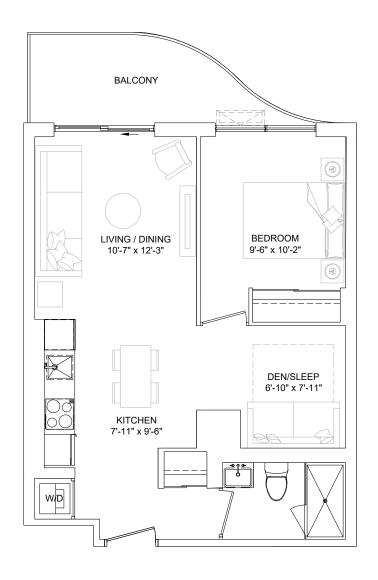


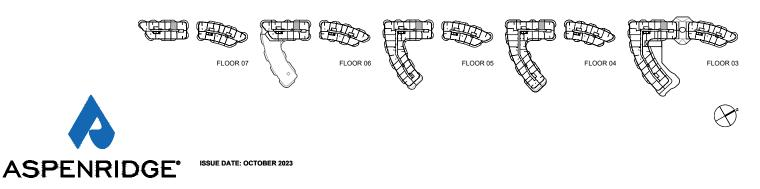
SUITE TYPE 1L-D



SUITE AREA	569 sq.ft
BALCONY AREA	80 - 103 sq.ft
SUITE ON FLOORS	03 - 07
SUITE NO.	335, 436, 536,
	622, 722

SUITE AS SHOWN SUITE AREA BALCONY AREA COMBINED AREA 335 569 sq.ft 80 sq.ft 649 sq.ft



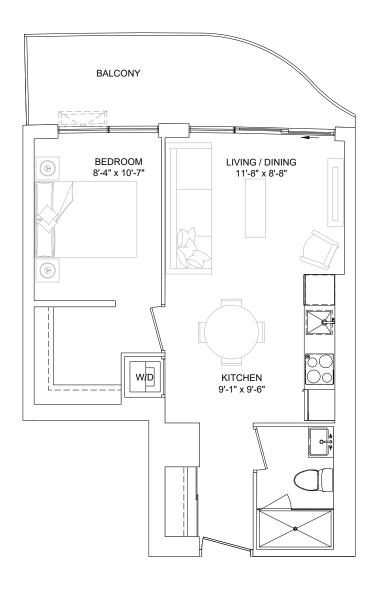


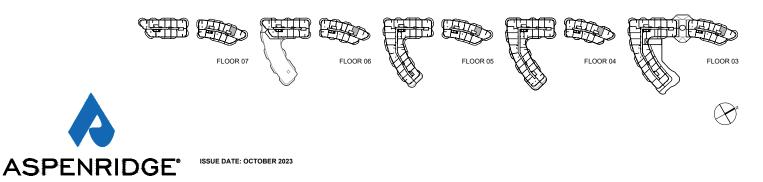
SUITE TYPE 1M



SUITE AREA	516 sq.ft
BALCONY AREA	48 - 107 sq.ft
SUITE ON FLOORS	03 - 07
SUITE NO.	306, 406, 506
	606, 706

SUITE AS SHOWN SUITE AREA BALCONY AREA COMBINED AREA 306 516 sq.ft 107 sq.ft 622 sq.ft





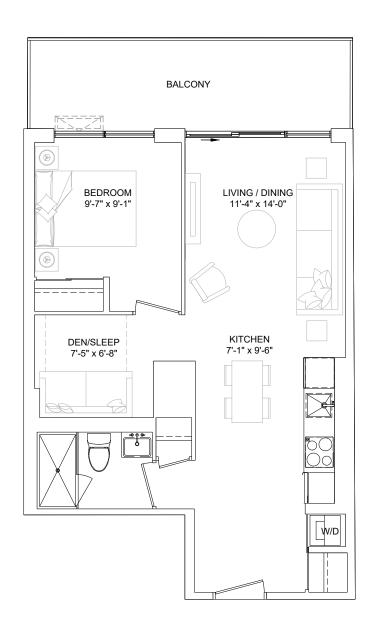
SUITE TYPE 1M-D



SUITE AREA	587 sq.ft
BALCONY AREA	124 sq.ft
SUITE ON FLOORS	02
SUITE NO.	02

COMBINED AREA

710 sq.ft





FLOOR 02



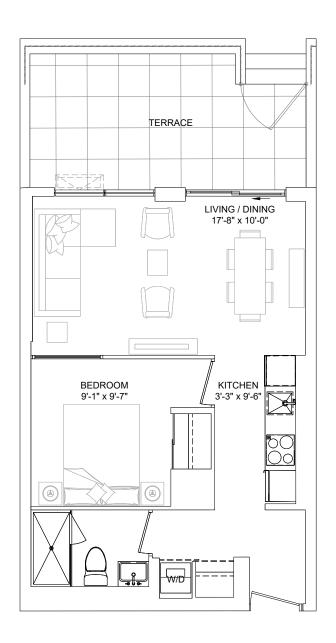
SUITE TYPE 1N



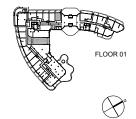
SUITE AREA	520 sq.ft
TERRACE AREA	163 sq.ft
SUITE ON FLOORS	01
SUITE NO.	121

COMBINED AREA

682 sq.ft







SUITE TYPE 1N-D



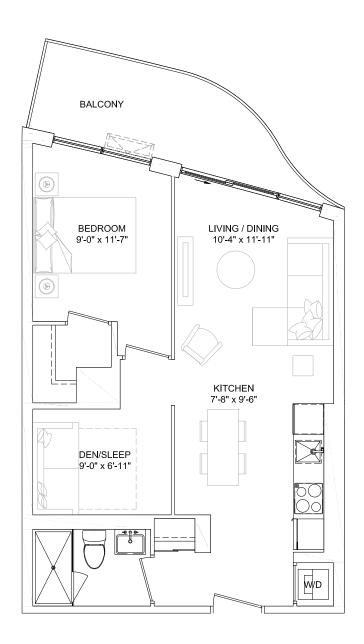
 SUITE AREA
 589 sq.ft

 BALCONY/TERRACE
 95 / 188 sq.ft

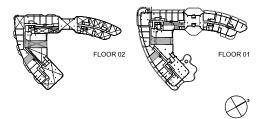
 SUITE ON FLOORS
 01, 02

 SUITE NO.
 112, 210

SUITE AS SHOWN SUITE AREA BALCONY AREA COMBINED AREA 210 589 sq.ft 95 sq.ft 684 sq.ft







SUITE TYPE 1P



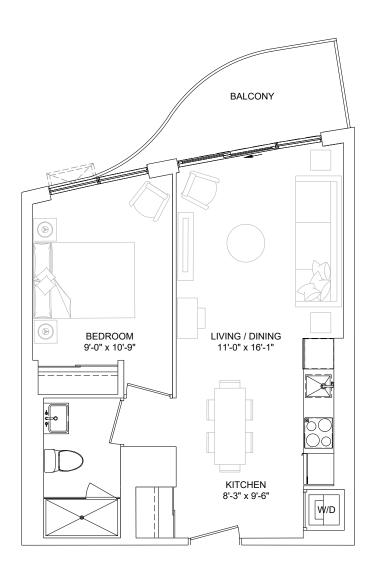
 SUITE AREA
 526 sq.ft

 BALCONY/TERRACE
 66/173 sq.ft

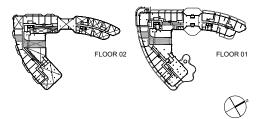
 SUITE ON FLOORS
 01,02

 SUITE NO.
 115,213

SUITE AS SHOWN SUITE AREA BALCONY AREA COMBINED AREA 213 526sq.ft 66 sq.ft 592 sq.ft







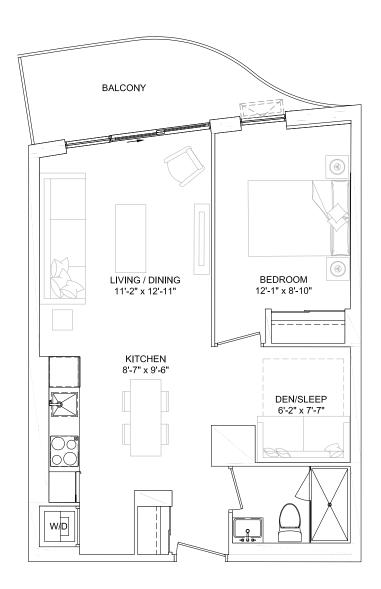
SUITE TYPE 1P-D



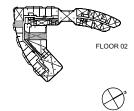
SUITE AREA	607 sq.ft
BALCONY AREA	85 sq.ft
SUITE ON FLOORS	02
SUITE NO.	214

COMBINED AREA

692 sq.ft





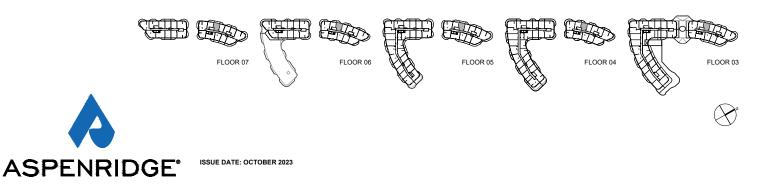


SUITE TYPE 1Q(BF)



SUITE AREA BALCONY AREA SUITE ON FLOORS SUITE NO.	530 sq.ft 65 - 124 sq.ft 03 - 07 303, 403, 503 603, 703
SUITE AS SHOWN	203
SUITE AREA	530 sq.ft
BALCONY AREA	124 sq.ft
COMBINED AREA	653 sq.ft

BALCONY

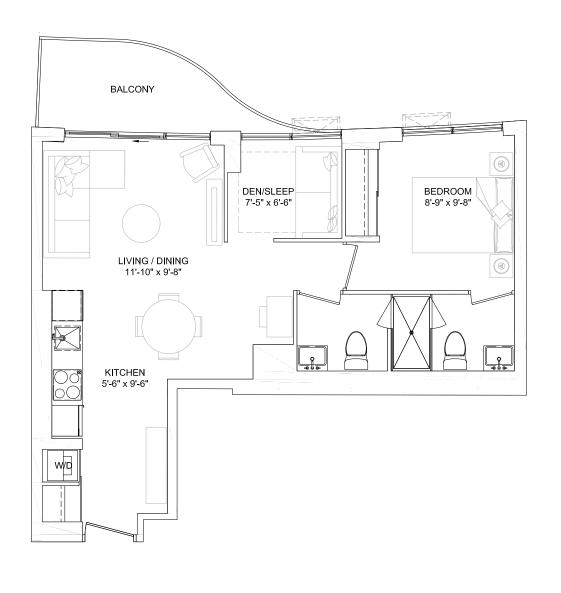


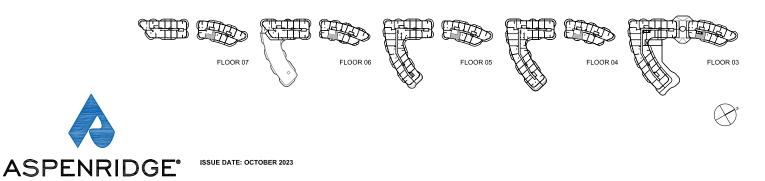
SUITE TYPE 1Q-D



624 sq.ft
70 - 111 sq.ft
03 - 07
311, 411, 511,
611, 711

SUITE AS SHOWN SUITE AREA BALCONY AREA COMBINED AREA 311 624sq.ft 70 sq.ft 694 sq.ft





SUITE TYPE 1R



 SUITE AREA
 565 sq.ft

 BALCONY/TERRACE
 103/299 sq.ft

 SUITE ON FLOORS
 01,02

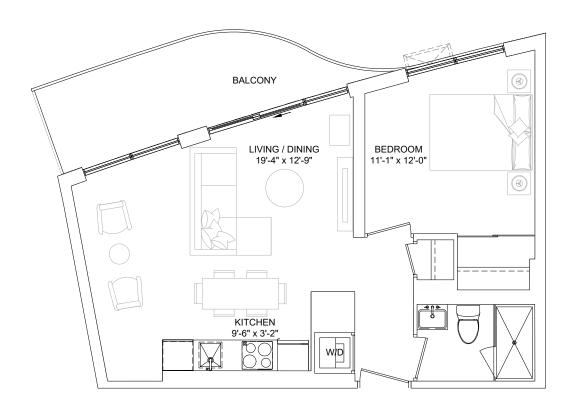
 SUITE NO.
 114,212

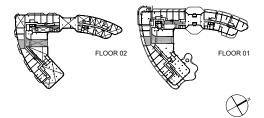
 SUITE AS SHOWN
 212

 SUITE AREA
 563 sq.ft

 BALCONY AREA
 103 sq.ft

 COMBINED AREA
 666 sq.ft







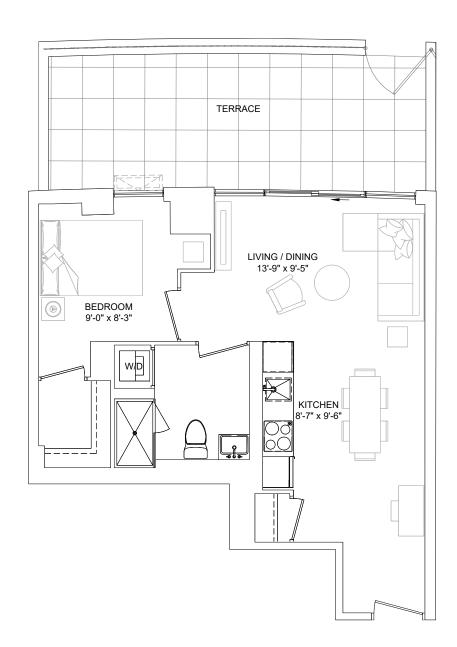
SUITE TYPE 1S(BF)



SUITE AREA	584 sq.ft
TERRACE AREA	236 sq.ft
SUITE ON FLOORS	01
SUITE NO.	104

COMBINED AREA

820 sq.ft







SUITE TYPE 2A



 SUITE AREA
 601 sq.ft

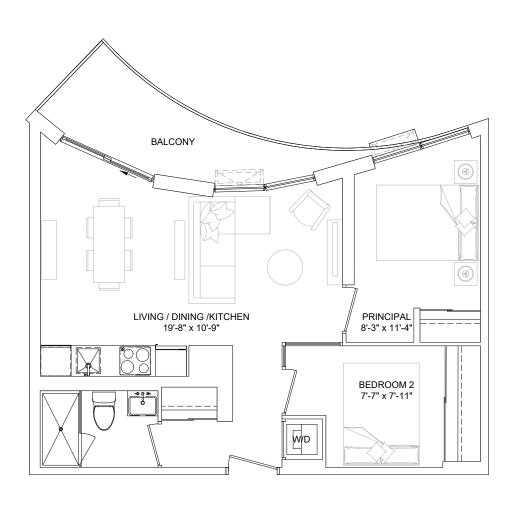
 BALCONY AREA
 83 - 164 sq.ft

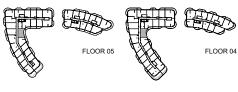
 SUITE ON FLOORS
 04, 05

 SUITE NO.
 417, 517

417 601 sq.ft 83 sq.ft 684 sq.ft

SUITE AS SHOWN SUITE AREA BALCONY AREA COMBINED AREA







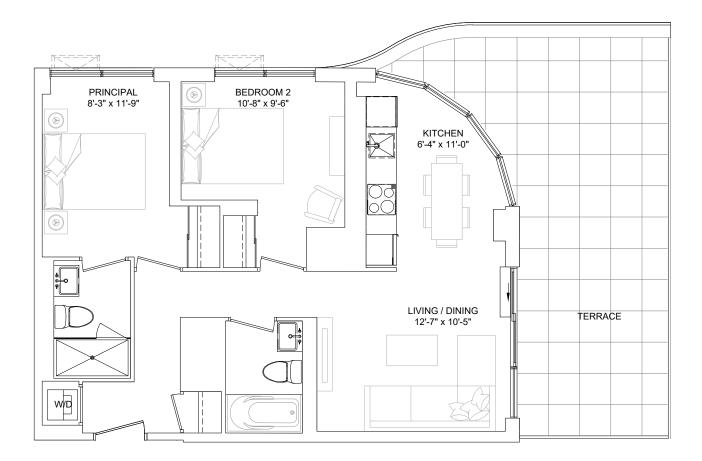
SUITE TYPE 2AB

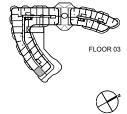


SUITE AREA	725 sq.ft
TERRACE AREA	308 sq.ft
SUITE ON FLOORS	03
SUITE NO.	321

COMBINED AREA

1033 sq.ft







ISSUE DATE: OCTOBER 2023

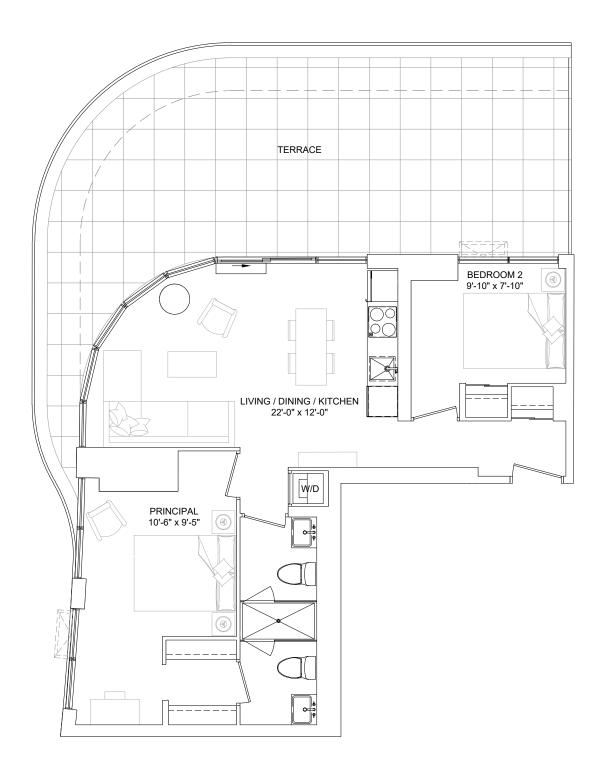
SUITE TYPE 2AC



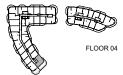
731 sq.ft
508 sq.ft
05
522

COMBINED AREA

1239 sq.ft









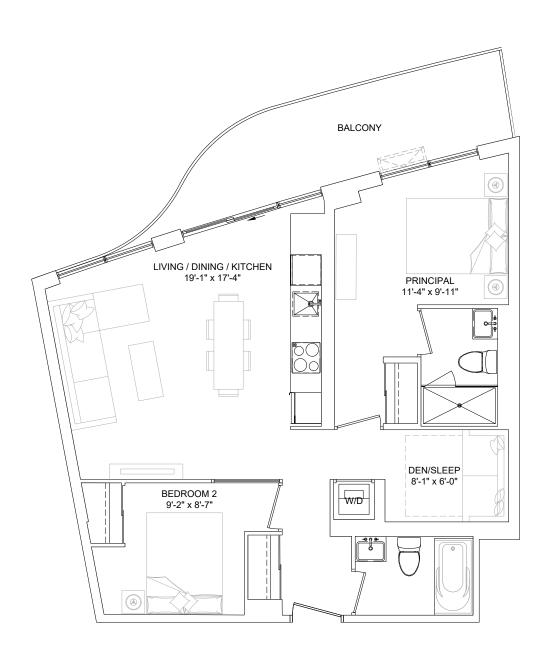
SUITE TYPE 2A-D



785 sq.ft
103 - 128 sq.ft
03, 04, 05
327, 428, 528

SUITE AS SHOWN SUITE AREA BALCONY AREA COMBINED AREA

327 785 sq.ft 128 sq.ft 913 sq.ft







SUITE TYPE 2AE(BF)



 SUITE AREA
 737 sq.ft

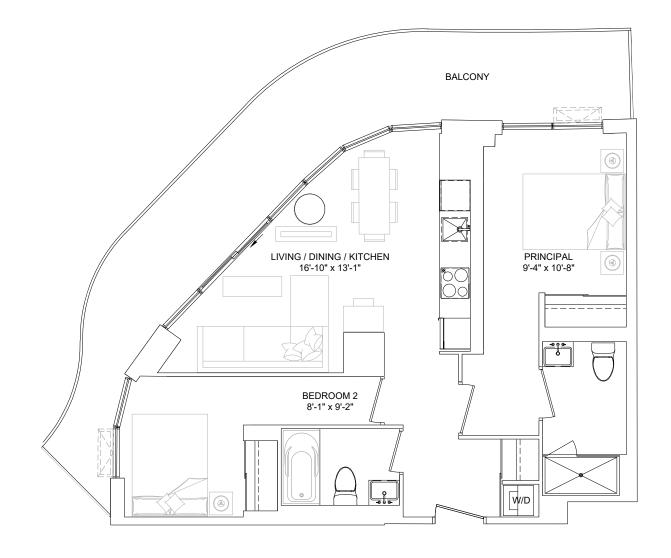
 BALCONY AREA
 123/273 sq.ft

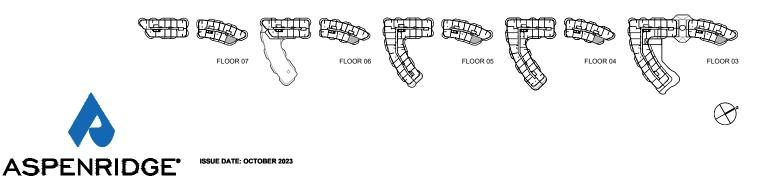
 SUITE ON FLOORS
 03, 04, 05, 06, 07

 SUITE NO.
 308, 408, 508 608, 708

SUITE AS SHOWN SUITE AREA BALCONY AREA COMBINED AREA



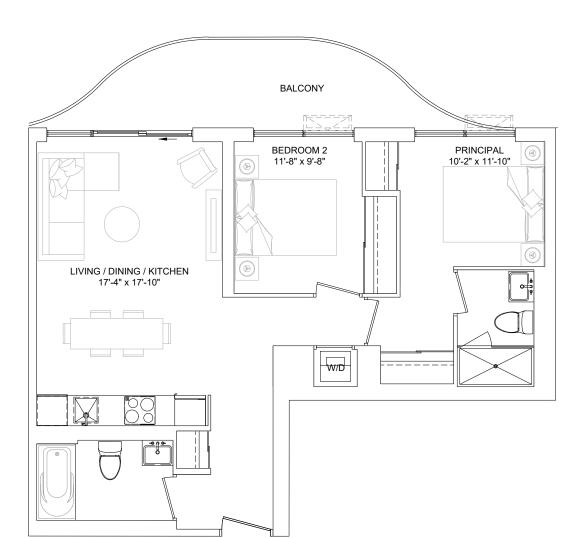


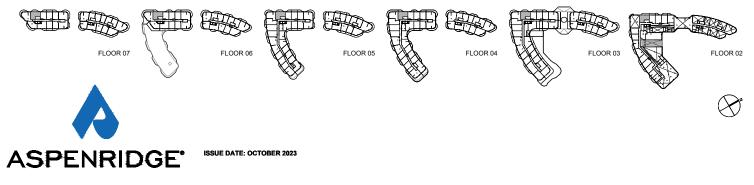


SUITE TYPE 2AF



SUITE AREA	739 - 759 sq.ft
BALCONY AREA	80 - 157 sq.ft
SUITE ON FLOORS	02-07
SUITE NO.	201, 332, 433
	533, 619, 719
SUITE AS SHOWN SUITE AREA BALCONY AREA COMBINED AREA	332 739 sq.ft 117 sq.ft 856 sq.ft





SUITE TYPE 2AH



 SUITE AREA
 757 sq.ft

 BALCONY AREA
 111 - 122 sq.ft

 SUITE ON FLOORS
 04, 05

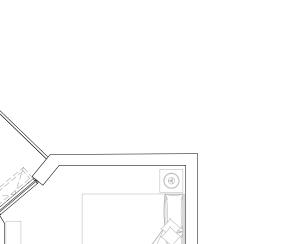
 SUITE NO.
 416, 516

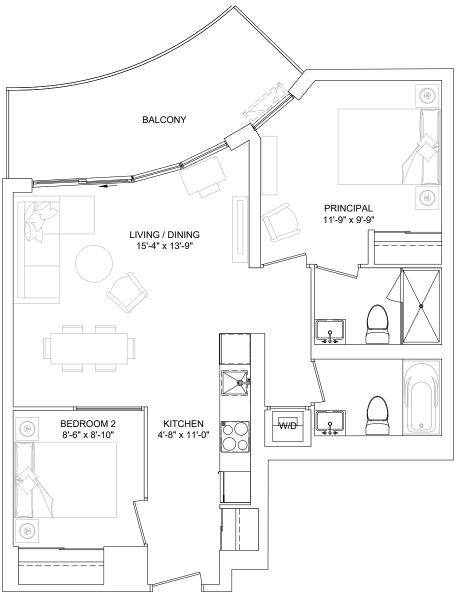
 SUITE AS SHOWN
 416

 SUITE AREA
 757 sq.ft

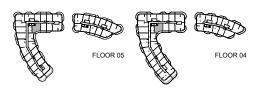
 BALCONY AREA
 122 sq.ft

 COMBINED AREA
 878 sq.ft









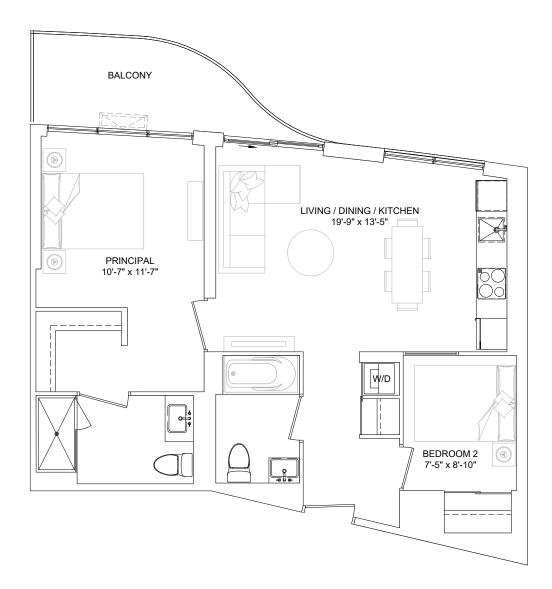
SUITE TYPE 2AJ(BF)

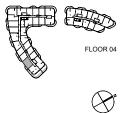


SUITE AREA	771 sq.ft
BALCONY AREA	82 sq.ft
SUITE ON FLOORS	04
SUITE NO.	424

COMBINED AREA

853 sq.ft







ISSUE DATE: OCTOBER 2023

SUITE TYPE 2AK



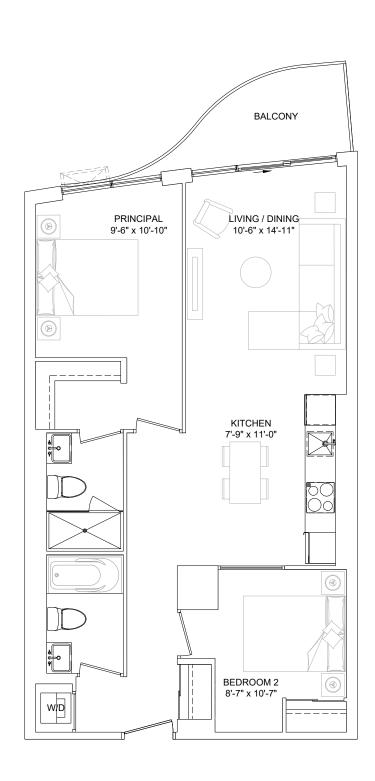
 SUITE AREA
 776 sq.ft

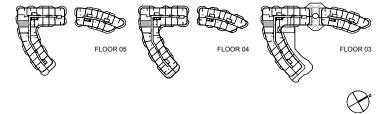
 BALCONY AREA
 57 - 126 sq.ft

 SUITE ON FLOORS
 03, 04, 05

 SUITE NO.
 329, 430, 530

SUITE AS SHOWN SUITE AREA BALCONY AREA COMBINED AREA 329 776 sq.ft 57 sq.ft 833 sq.ft







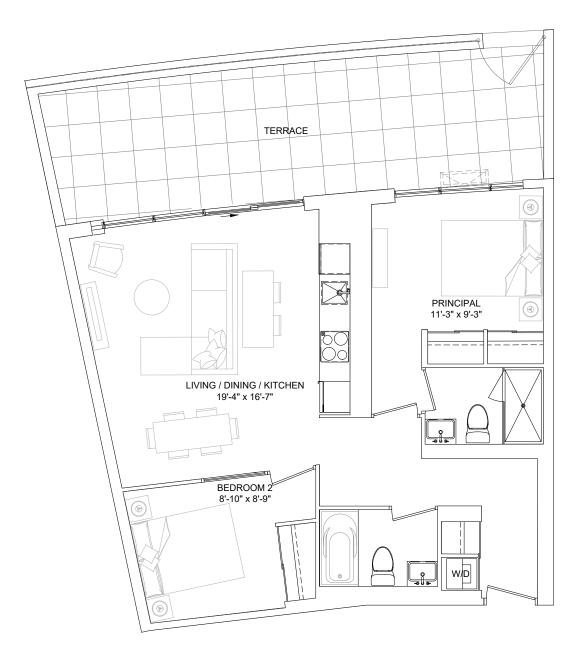
SUITE TYPE 2AL



SUITE AREA	793 sq.ft
TERRACE AREA	308 sq.ft
SUITE ON FLOORS	01
SUITE NO.	103

COMBINED AREA

1101 sq.ft







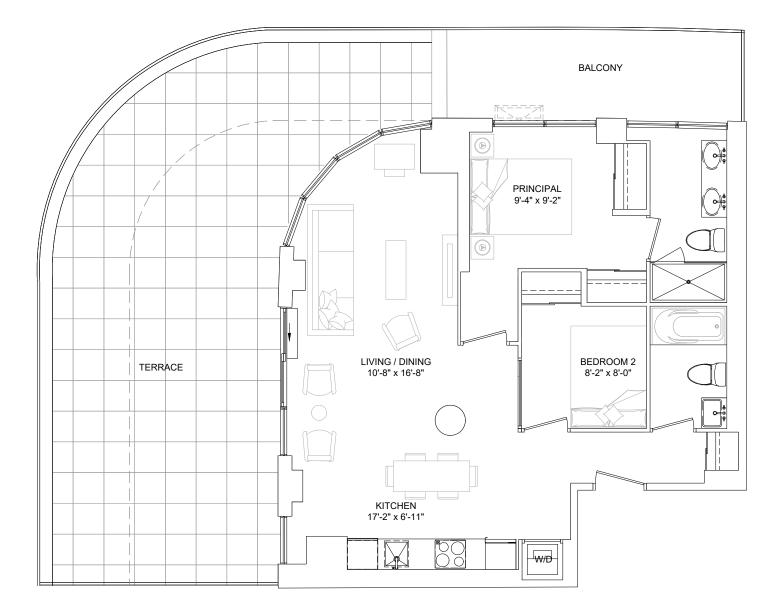
SUITE TYPE 2AN

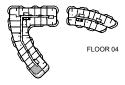


SUITE AREA	822 sq.ft
BALCONY/TERRACE	113 + 590 sq.ft
SUITE ON FLOORS	04
SUITE NO.	423

COMBINED AREA

1525 sq.ft





 \bigotimes^*



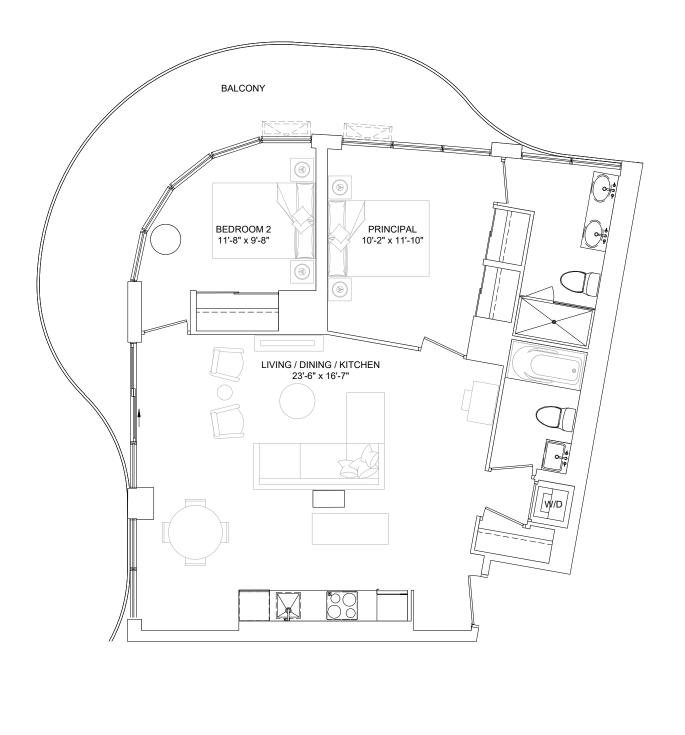
SUITE TYPE 2AR

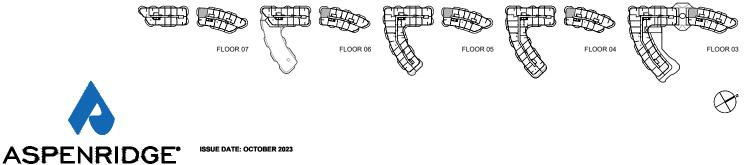


SUITE AREA	932 sq.ft
BALCONY/TERRACE	165-281 sq.ft
SUITE ON FLOORS	03, 04, 05, 06, 07
SUITE NO.	301, 401, 501
	601, 701

SUITE AS SHOWN SUITE AREA BALCONY AREA COMBINED AREA







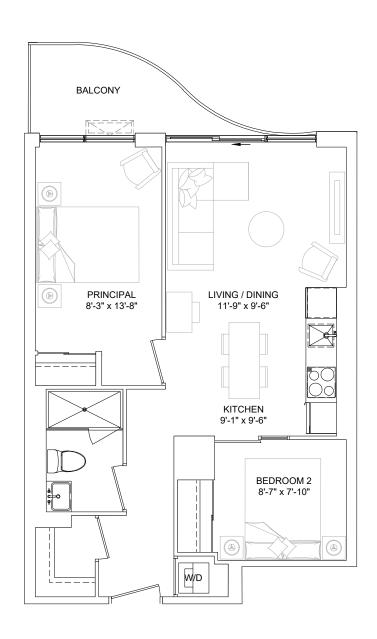
SUITE TYPE 2B



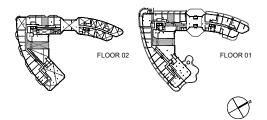
SUITE AREA 604 - 622 sq.ft BALCONY/TERRACE 58 / 185 sq.ft SUITE ON FLOORS 01, 02 SUITE NO. 119, 203

SUITE AS SHOWN SUITE AREA BALCONY AREA COMBINED AREA

203 622 sq.ft 58 sq.ft 680 sq.ft











SUITE AREA	866 sq.ft
TERRACE/BALCONY	121 - 376 sq.ft
SUITE ON FLOORS	03 - 09
SUITE NO.	313, 413, 513 613, 713, 808 907
SUITE AS SHOWN SUITE AREA BALCONY AREA COMBINED AREA	413 866 sq.ft 258 sq.ft 1124 sq.ft



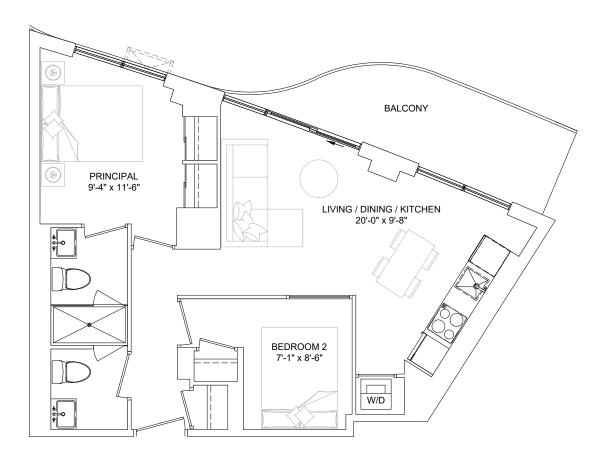


SUITE TYPE 2C



SUITE AREA 621 - 625 sq.ft BALCONY/TERRACE 102 / 350 sq.ft SUITE ON FLOORS 01, 02 SUITE NO. 113, 211

SUITE AS SHOWN SUITE AREA BALCONY AREA COMBINED AREA 211 621 sq.ft 102 sq.ft 723 sq.ft

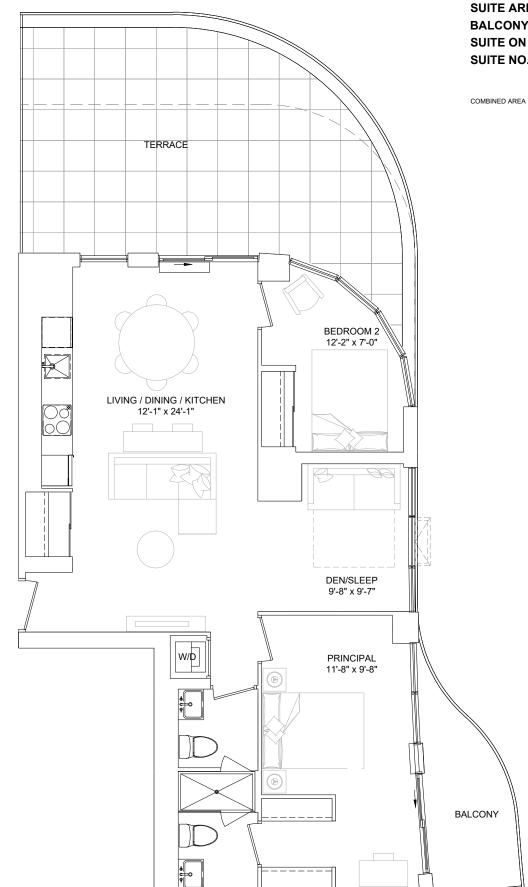


DISCLAIMER: DRAWINGS ARE NOT TO SCALE. MATERIALS, SPECIFICATIONS AND FLOOR PLANS ARE SUBJECT TO CHANGE WITHOUT NOTICE. ALL RENDERING ARE ARTISTS CONCEPTIONS. ALL AREAS AND STATED ROOM DIMENSIONS ARE APPROXIMATE. ACTUALUSABLE FLOOR SPACE MAY VARY FROM THE STATED FLOOR AREA. FLOOR AREA MEASURED IN ACCORDANCE WITH TARION WARRANTY CORPORATION BULLETIN #22. E.&O.E. BALCONY SIZES AND CONFIGURATIONS VARY DEPENDING ON FLOOR LEVEL LOCATIONS.





SUITE TYPE 2C-D





SUITE AREA	916 sq.ft
BALCONY/TERRACE	68+368 sq.ft
SUITE ON FLOORS	04
SUITE NO.	422

1352 sq.ft

FLOOR 04



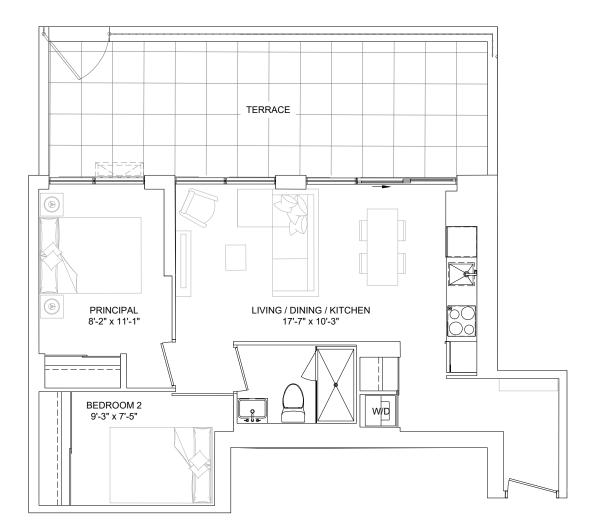




SUITE AREA	624 sq.ft
TERRACE AREA	273 sq.ft
SUITE ON FLOORS	01
SUITE NO.	117

COMBINED AREA

898 sq.ft







SUITE TYPE 2E

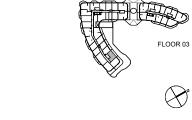


SUITE AREA	628 sq.ft
TERRACE AREA	192 sq.ft
SUITE ON FLOORS	03
SUITE NO.	319

COMBINED AREA

819 sq.ft







SUITE TYPE 2F



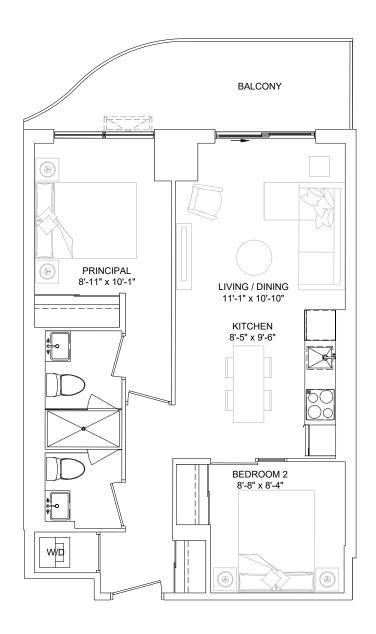
 SUITE AREA
 634 sq.ft

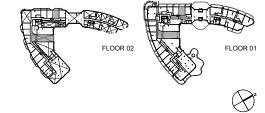
 BALCONY/TERRACE
 104 / 189 sq.ft

 SUITE ON FLOORS
 01, 02

 SUITE NO.
 120, 204

SUITE AS SHOWN204SUITE AREA634 sq.ftBALCONY AREA104 sq.ftCOMBINED AREA738 sq.ft







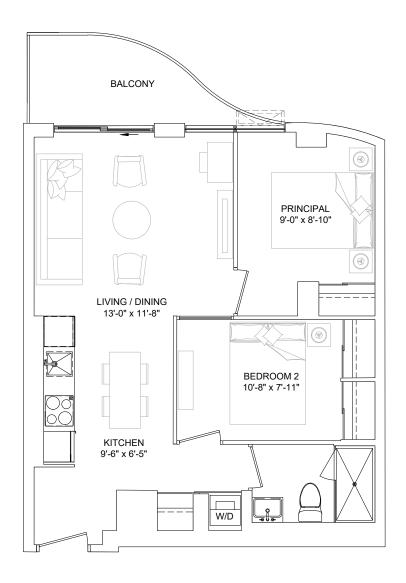
SUITE TYPE 2J



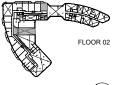
SUITE AREA	636 sq.ft
BALCONY AREA	64 sq.ft
SUITE ON FLOORS	02
SUITE NO.	205

COMBINED AREA

700 sq.ft









SUITE TYPE 2K



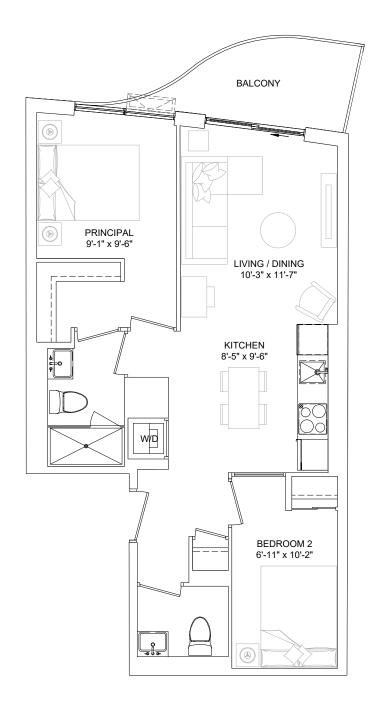
 SUITE AREA
 657 sq.ft

 BALCONY/TERRACE
 61 / 184 sq.ft

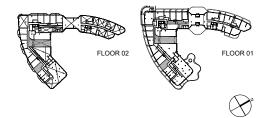
 SUITE ON FLOORS
 01, 02

 SUITE NO.
 110, 208

SUITE AS SHOWN SUITE AREA BALCONY AREA COMBINED AREA 208 657 sq.ft 61 sq.ft 718 sq.ft



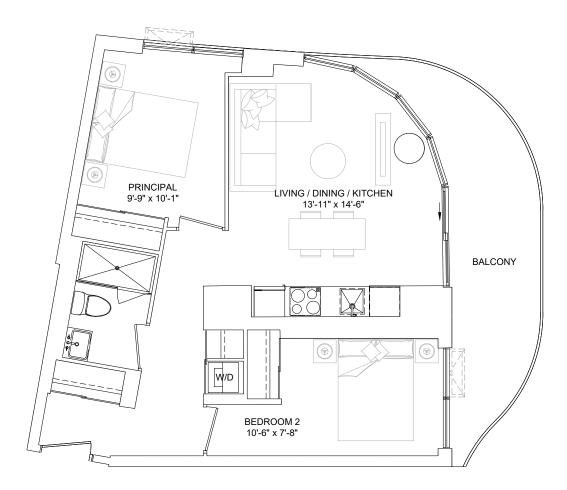


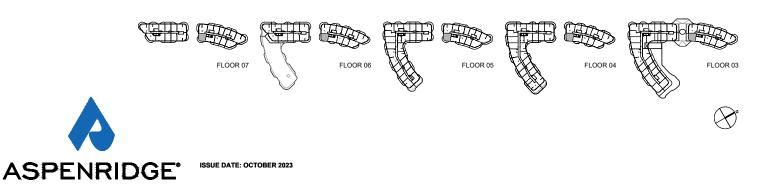


SUITE TYPE 2L



SUITE AREA BALCONY/TERRACE SUITE ON FLOORS SUITE NO.	657 sq.ft 136 - 234 sq.ft 03 - 07 312, 412, 512, 612, 712
SUITE AS SHOWN	412
SUITE AREA	657 sq.ft
BALCONY AREA	136 sq.ft
COMBINED AREA	792 sq.ft





SUITE TYPE 2M



 SUITE AREA
 661 sq.ft

 BALCONY/TERRACE
 122 / 186 sq.ft

 SUITE ON FLOORS
 01, 02

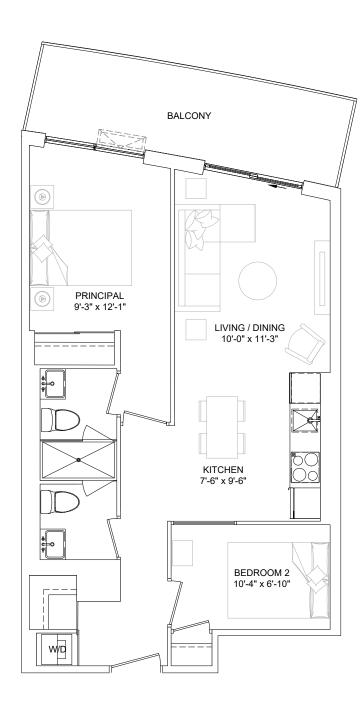
 SUITE NO.
 111, 209

 SUITE AS SHOWN
 209

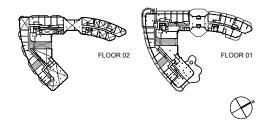
 SUITE AREA
 661 sq.ft

 BALCONY AREA
 122 sq.ft

 COMBINED AREA
 783 sq.ft







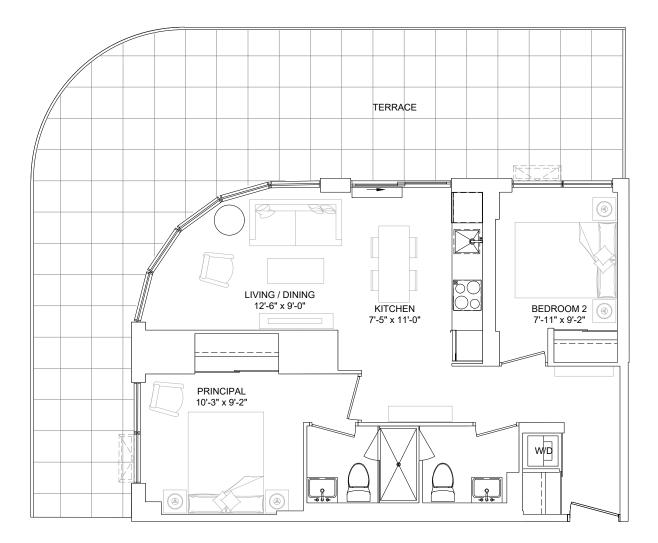


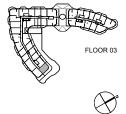


SUITE AREA	681 sq.ft
TERRACE AREA	521 sq.ft
SUITE ON FLOORS	03
SUITE NO.	320

COMBINED AREA

1202 sq.ft





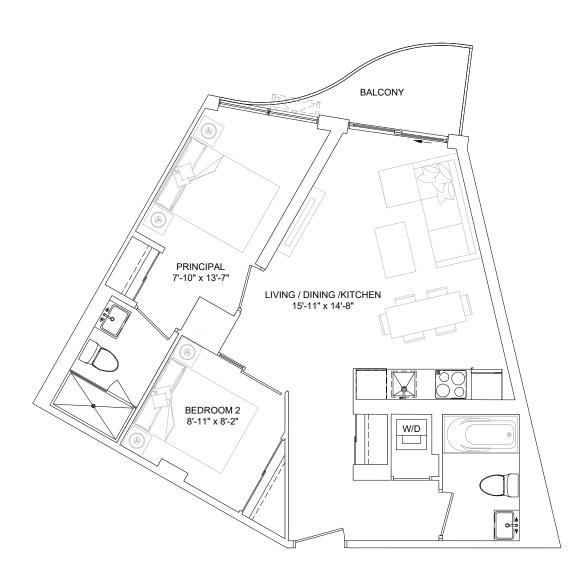


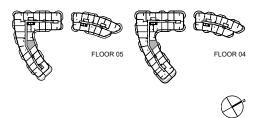
SUITE TYPE 2P



685 sq.ft
45 - 97 sq.ft
03, 04
418, 518

SUITE AS SHOWN SUITE AREA BALCONY AREA COMBINED AREA 418 685 sq.ft 45 sq.ft 730 sq.ft







SUITE TYPE 2Q



 SUITE AREA
 689 sq.ft

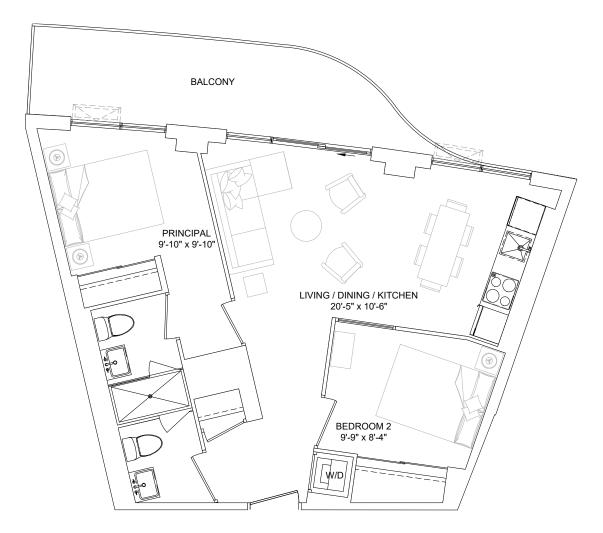
 BALCONY AREA
 102 - 139 sq.ft

 SUITE ON FLOORS
 03, 04, 05

 SUITE NO.
 326, 427,527

326 689 sq.ft 139 sq.ft 828 sq.ft

SUITE AS SHOWN SUITE AREA BALCONY AREA COMBINED AREA







SUITE TYPE 2T



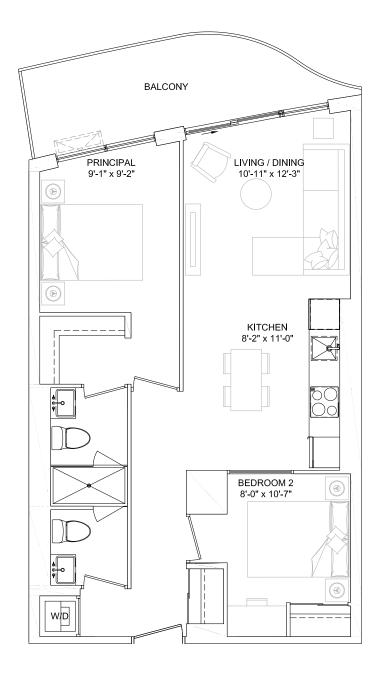
 SUITE AREA
 706 sq.ft

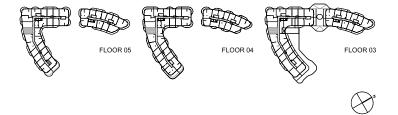
 BALCONY AREA
 66 - 104 sq.ft

 SUITE ON FLOORS
 03, 04, 05

 SUITE NO.
 328, 429, 529

SUITE AS SHOWN SUITE AREA BALCONY AREA COMBINED AREA 328 706 sq.ft 104 sq.ft 811 sq.ft







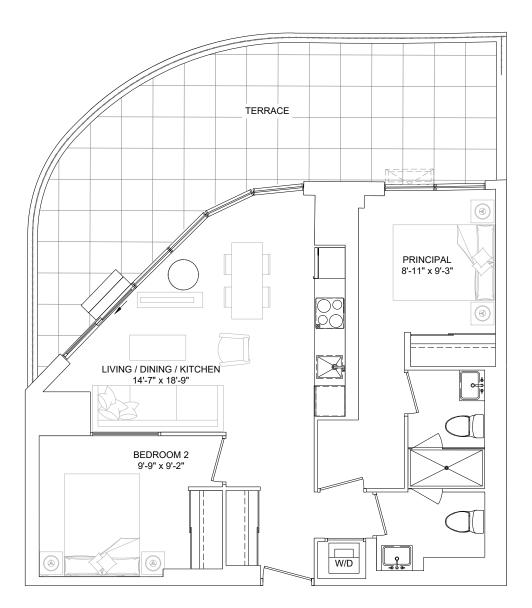
SUITE TYPE 2U



SUITE AREA	709 sq.ft
TERRACE AREA	327 sq.ft
SUITE ON FLOORS	01
SUITE NO.	106

COMBINED AREA

1037 sq.ft







SUITE TYPE 2V(BF)



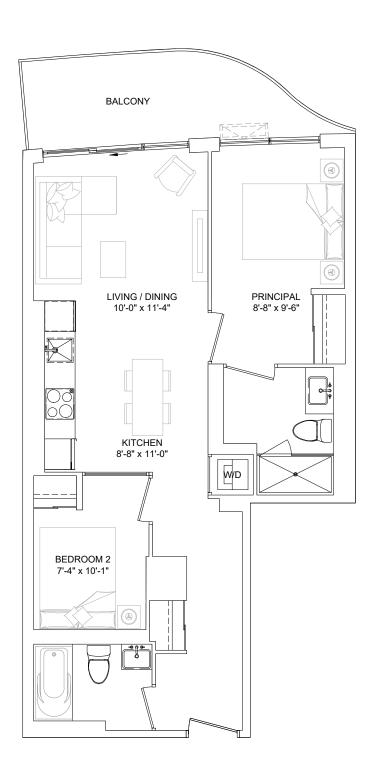
 SUITE AREA
 709 sq.ft

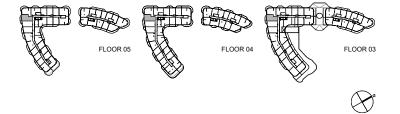
 BALCONY AREA
 42 - 99 sq.ft

 SUITE ON FLOORS
 03, 04, 05

 SUITE NO.
 330, 431, 531

SUITE AS SHOWN SUITE AREA BALCONY AREA COMBINED AREA 330 709 sq.ft 99 sq.ft 808 sq.ft







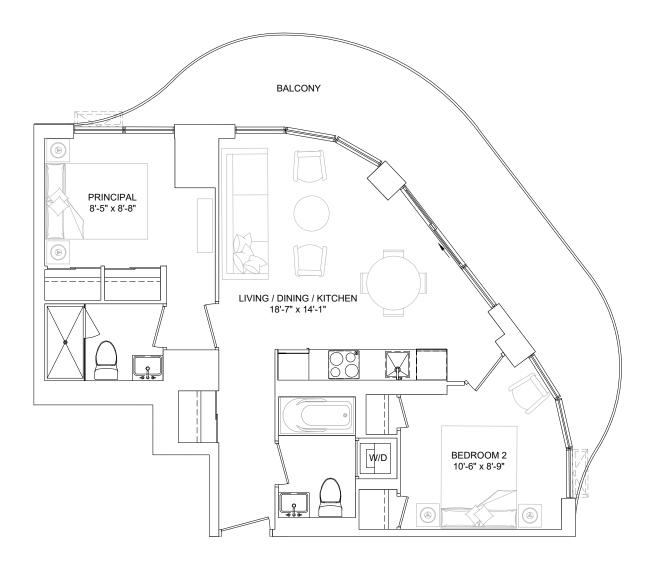
ISSUE DATE: OCTOBER 2023

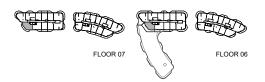
SUITE TYPE 2W



SUITE AREA	710 sq.ft
BALCONY/TERRACE	228/475 sq.ft
SUITE ON FLOORS	06, 07
SUITE NO.	617, 717

SUITE AS SHOWN	717
SUITE AREA	710 sq.ft
BALCONY AREA	228 sq.ft
COMBINED AREA	938 sq.ft







ASPENRIDGE" ISSUE DATE: OCTOBER 2023

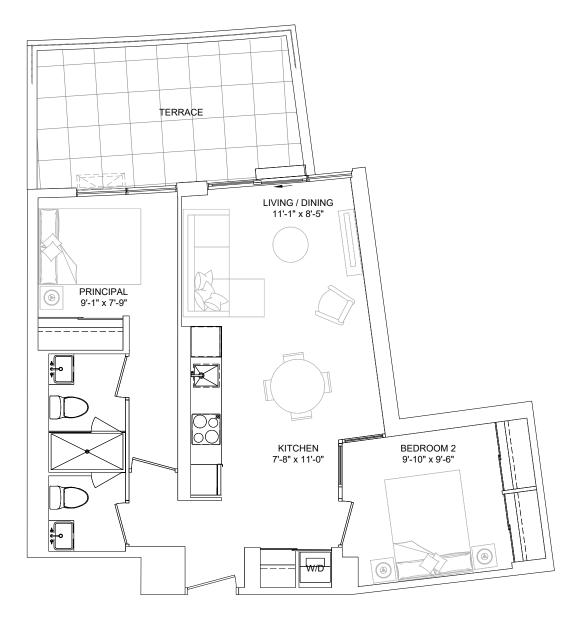
SUITE TYPE 2X



SUITE AREA	711 sq.ft
TERRACE AREA	167 sq.ft
SUITE ON FLOORS	01
SUITE NO.	107

COMBINED AREA

878 sq.ft







SUITE TYPE 2Y



 SUITE AREA
 711 sq.ft

 BALCONY/TERRACE
 81/213 sq.ft

 SUITE ON FLOORS
 06, 07

 SUITE NO.
 616, 716

616 711 sq.ft 81 sq.ft 792 sq.ft

SUITE AS SHOWN SUITE AREA BALCONY AREA COMBINED AREA



DISCLAIMER: DRAWINGS ARE NOT TO SCALE. MATERIALS, SPECIFICATIONS AND FLOOR PLANS ARE SUBJECT TO CHANGE WITHOUT NOTICE. ALL RENDERING ARE ARTISTS CONCEPTIONS. ALL AREAS AND STATED ROOM DIMENSIONS ARE APPROXIMATE. ACTUALUSABLE FLOOR SPACE MAY VARY FROM THE STATED FLOOR AREA. FLOOR AREA MEASURED IN ACCORDANCE WITH TARION WARRANTY CORPORATION BULLETIN #22. E.&O.E. BALCONY SIZES AND CONFIGURATIONS VARY DEPENDING ON FLOOR LEVEL LOCATIONS.



FLOOR 07



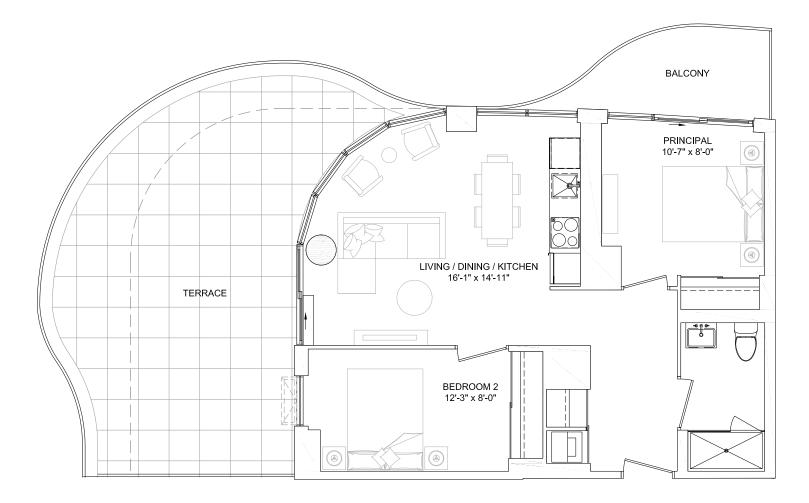


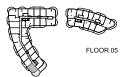


713 sq.ft
67+409 sq.ft
05
523

COMBINED AREA

1188 sq.ft





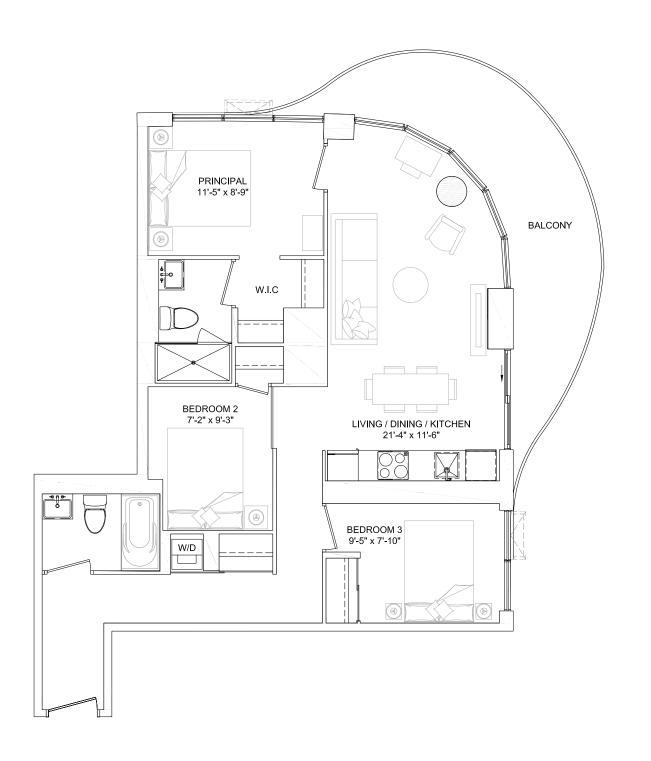


SUITE TYPE 3A

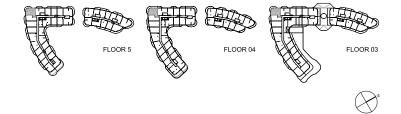


870 sq.ft
169 - 311 sq.ft
03, 04, 05
331, 432, 532

SUITE AS SHOWN SUITE AREA BALCONY AREA COMBINED AREA 331 870 sq.ft 169 sq.ft 1039 sq.ft



DISCLAIMER: DRAWINGS ARE NOT TO SCALE, MATERIALS, SPECIFICATIONS AND FLOOR PLANS ARE SUBJECT TO CHANGE WITHOUT NOTICE, ALL RENDERING ARE ARTISTS CONCEPTIONS, ALL AREAS AND STATED ROOM DIMENSIONS ARE APPROXIMATE, ACTUALUSABLE FLOOR SPACE MAY VARY FROM THE STATED FLOOR AREA, FLOOR AREA MEASURED IN ACCORDANCE WITH TARION WARRANTY CORPORATION BULLETIN #22. E.B.O.E. BALCONY SIZES AND CONFIGURATIONS VARY DEPENDING ON FLOOR LEVEL LOCATIONS.





ISSUE DATE: OCTOBER 2023

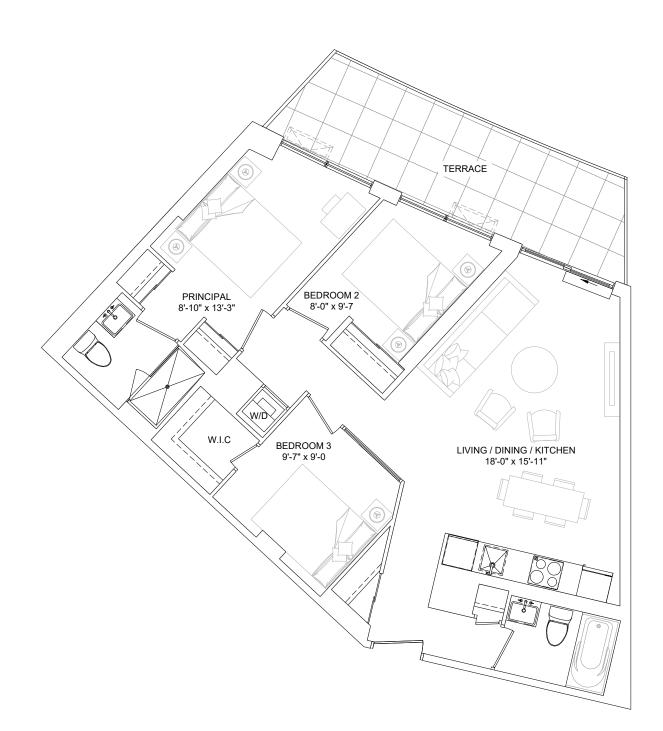
SUITE TYPE 3C



890 sq.ft
152 sq.ft
03
315

COMBINED AREA

1042 sq.ft



DISCLAIMER: DRAWINGS ARE NOT TO SCALE. MATERIALS, SPECIFICATIONS AND FLOOR PLANS ARE SUBJECT TO CHANGE WITHOUT NOTICE. ALL RENDERING ARE ARTISTS CONCEPTIONS. ALL AREAS AND STATED ROOM DIMENSIONS ARE APPROXIMATE. ACTUALUSABLE FLOOR SPACE MAY VARY FROM THE STATED FLOOR AREA. FLOOR AREA MEASURED IN ACCORDANCE WITH TARION WARRANTY CORPORATION BULLETIN #22. E.&O.E. BALCONY SIZES AND CONFIGURATIONS VARY DEPENDING ON FLOOR LEVEL LOCATIONS.



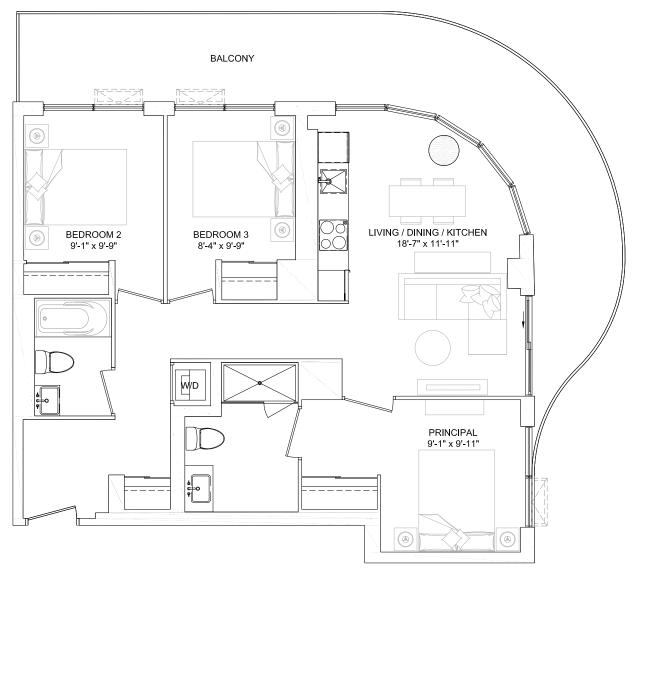
FLOOR 03

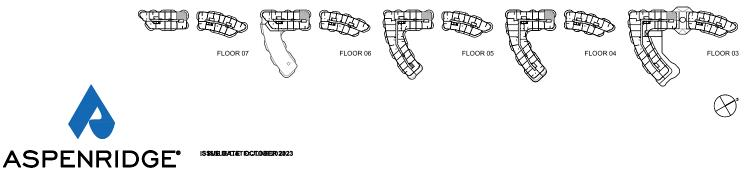




SUITE TYPE 3E (BF)

SUITE AREA	920 sq.ft
BALCONY/TERRACE	253 - 300 sq.ft
SUITE ON FLOORS	03 - 07
SUITE NO.	336, 437, 537, 623, 723
SUITE AS SHOWN SUITE AREA BALCONY AREA COMBINED AREA	437 920 sq.ft 300 sq.ft 1221 sq.ft





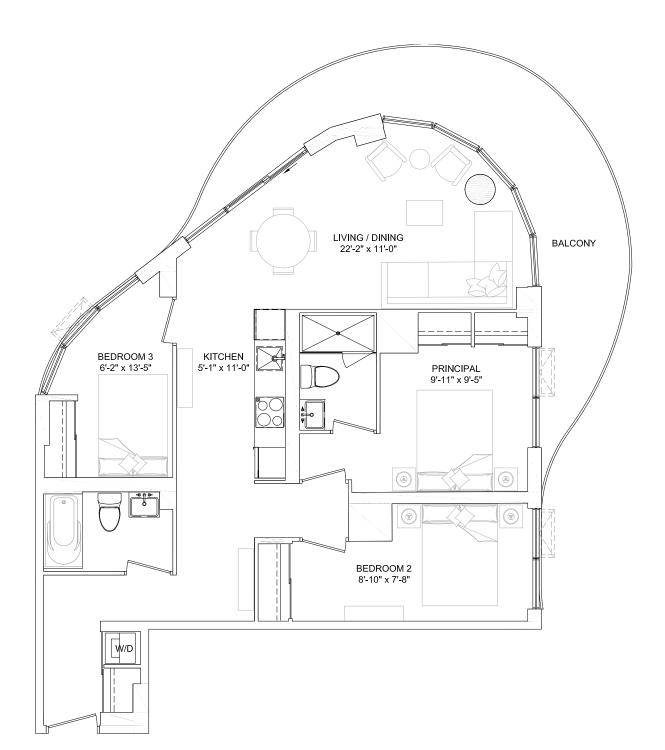
SUITE TYPE 3H

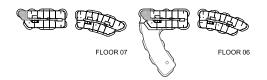


SUITE AREA	952 sq.ft
BALCONY/TERRACE	213 - 344 sq.ft
SUITE ON FLOORS	06, 07
SUITE NO.	618, 718

718 952 sq.ft 213 sq.ft 1165 sq.ft

SUITE AS SHOWN SUITE AREA BALCONY AREA COMBINED AREA







ASPENRIDGE[®]



SUITE TYPE 3L

