# TOWER & BURNET

Suites

-

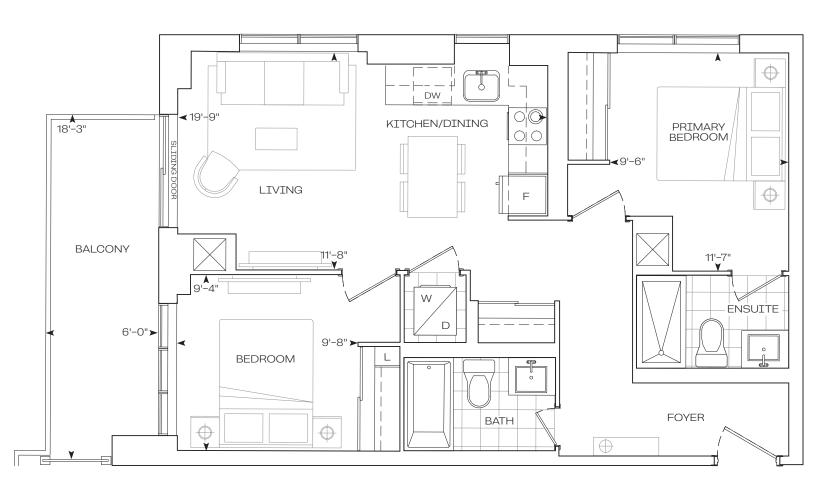
NA

tist's Impressi

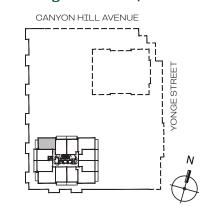
INTERIOR	EXTERIOR	TOTAL	
784 sq.Ft	108 sq.Ft	892 sq.Ft	



#### 2 Bedroom



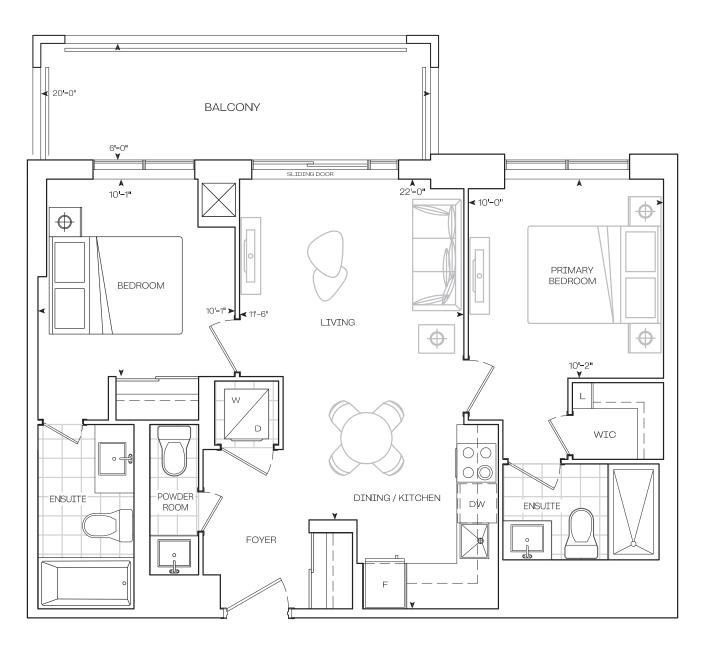
#### Tower Series 9' Ceiling - Floor 6-12, 14-27



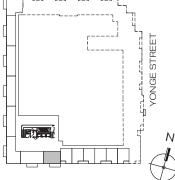


INTERIOREXTERIORTOTAL786 sq.Ft120 sq.Ft906 sq.Ft

## 2 Bedroom



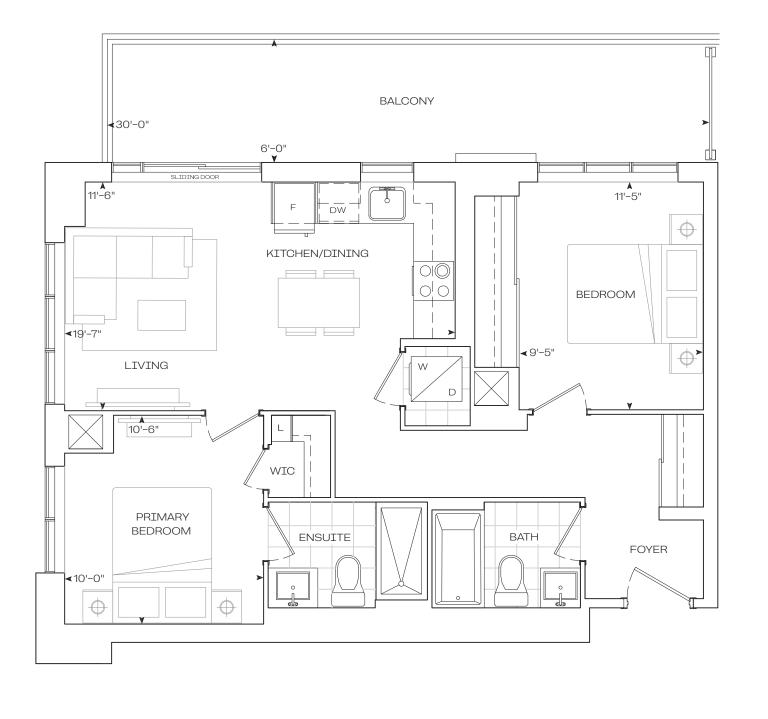
### Podium Series 9' Ceiling - Floor 2-4 CANYON HILL AVENUE

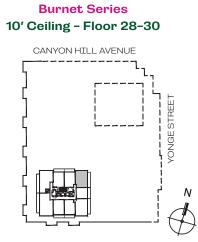






#### 2 Bedroom

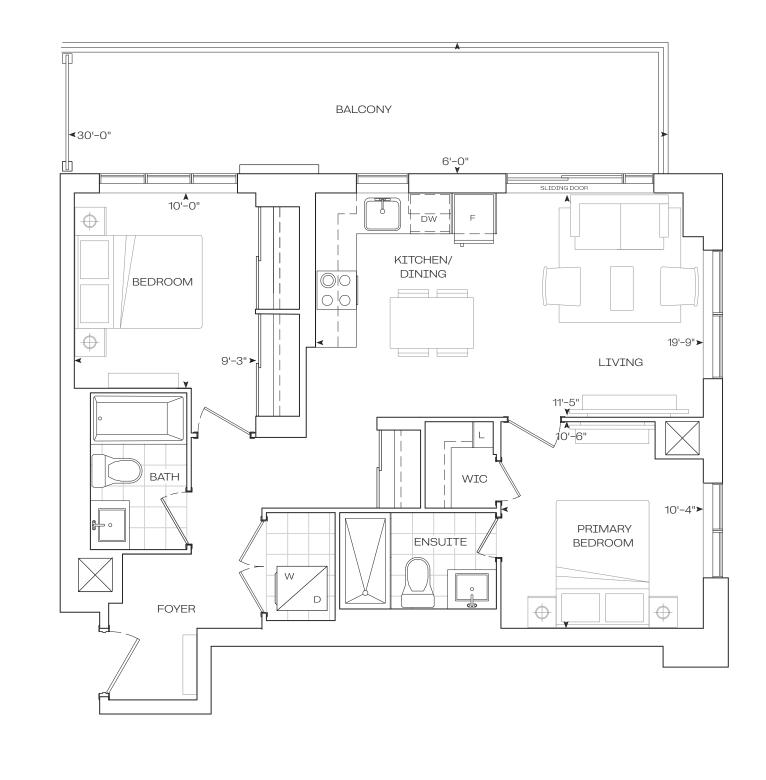




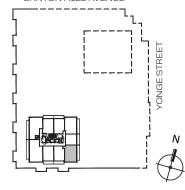


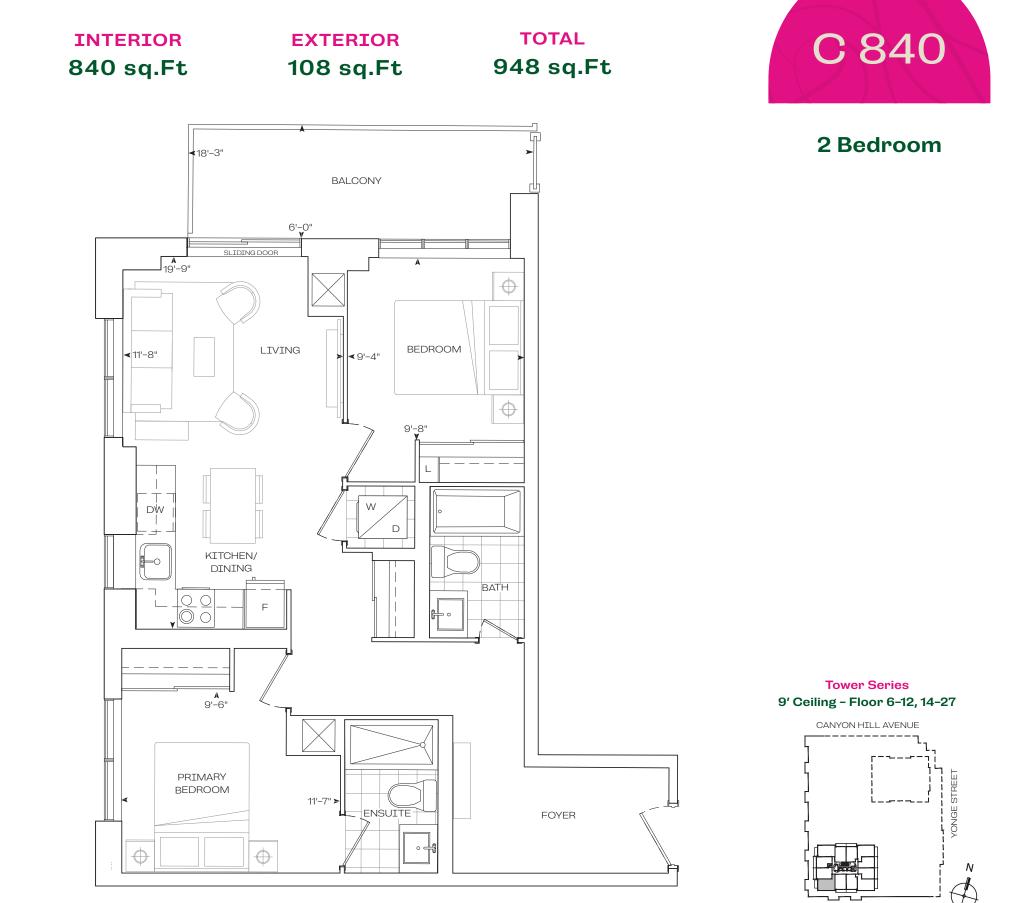
INTERIOREXTERIORTOTAL824 sq.Ft180 sq.Ft1004 sq.Ft

### 2 Bedroom



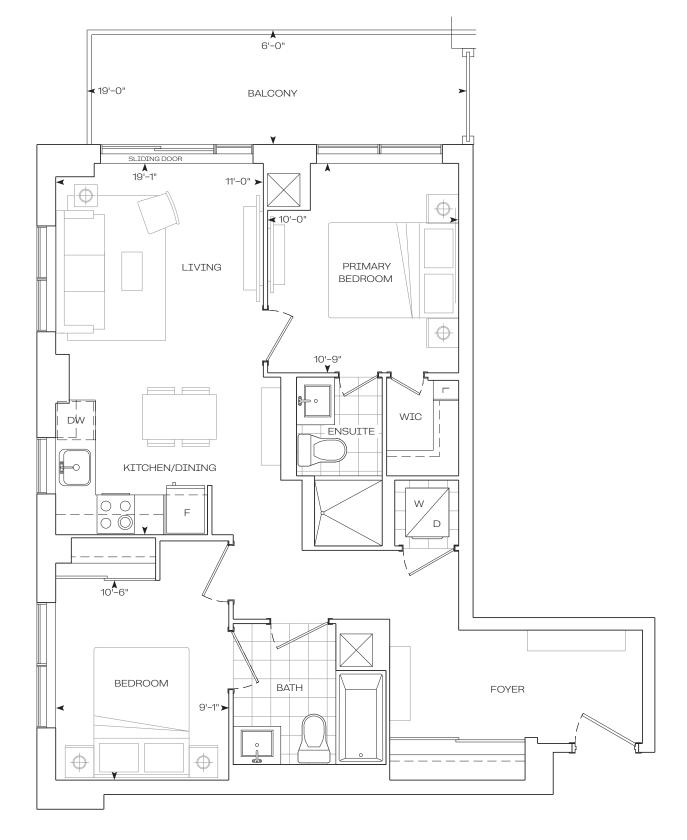
Burnet Series 10' Ceiling – Floor 28–30 CANYON HILL AVENUE







2 Bedroom Barrier Free



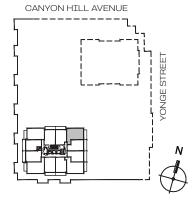
EXTERIOR

115 sq.Ft

TOTAL

966 sq.Ft

**Tower Series** 9' Ceiling - Floor 6-12, 14-27



Dimensions, specifications, layouts, location of materials and fixtures, tile floor and architectural detailing (including window size and location and door size, location, and swing) are approximate only and are subject to change or modifications, without notice. Actual usable floor space varies from stated floor area. Orientation of suite may be reserved, and Purchaser agrees to accept same. Balconies, terraces, and patios are exclusive, use common elements shown for display purposes only, and location and size are subject to change without notice. All illustrations are artist concept only. The provisions of Schedule "x" of the Agreement, including Section 6 and 38 apply to this Schedule. E. & O.E. (May 2024)

INTERIOR

851 sq.Ft

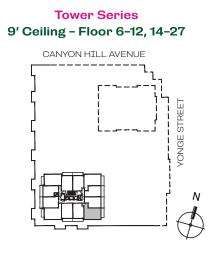
## INTERIOREXTERIOR874 sq.Ft114 sq.Ft





**A** 6'-0" Π BALCONY 19′-2" 10'-0"> 11'-0"  $\odot$ LIVING PRIMARY BEDROOM  $\oplus$ 10′\_6' F WIC ENSUITE DΨ KITCHEN/ 0 DINING 00  $\overline{0}$ 19'-6' POWDER ROOM ം പ്യ ▲ 10'–1" 9'-6" > BEDROOM ENSUITE FOYER W D  $\oplus$  $\oplus$ 

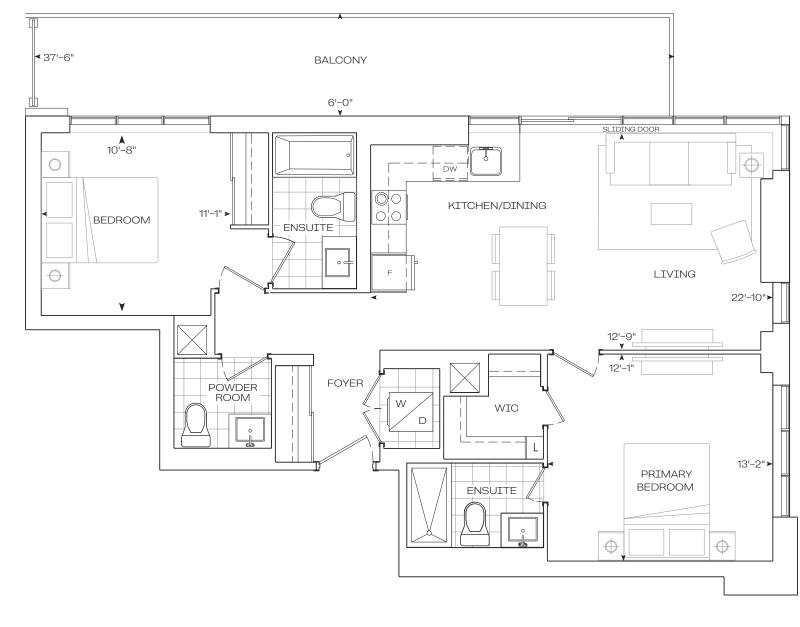






INTERIOREXTERIORTOTAL1009 sq.Ft222 sq.Ft1231 sq.Ft

### 2 Bedroom



#### Burnet Series 10' Ceiling - Floor 28-30

